

National Défense Defence nationale

Royal Canadian Air Cadets Course Training Plan








LEVEL

2



A-CR-CCP-267/PH-001

COURSE TRAINING PLAN

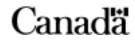
ROYAL CANADIAN AIR CADETS PROFICIENCY LEVEL TWO

(This publication supersedes A-CR-CCP-267/PH-001 dated 1997-01-15)

Issued on Authority of the Chief of the Defence Staff

OPI: D Cdts

1998-07-01



LIST OF EFFECTIVE PAGES

Insert latest changed pages, dispose of superseded pages in accordance with applicable orders.

NOTE

The portion of the text affected by the latest change is indicated by a black vertical line in the margin of the page. Changes to illustrations are indicated by miniature pointing hands or black vertical lines.

Dates of issue for original and changed pages are:

Original	0	1994-04-22	Ch4
Ch		1997-01-15	Ch5
Ch			Ch6
Ch			Ch7

Zero in Change No. Column indicates an original page. The use of the letter E or F indicates the change is in English or French only. Total number of pages in this publication is 114 consisting of the following:

Page No.	Change No.	Page No.	Change No.
Title		4-35/4-36	0
Α		4-37/4-38	0
B/C	0	4-39/4-40	0
i/ii	0	4-41/4-42	
iii/iv	0	4-43 to 4-47/4-48	0
v, vi	0	4-49/4-50	0
1-1, 1-2	0	4-51 to 4-53/4-54	0
1A-1/1A-2		4-55 to 4-57/4-58	0
1B-1/1B-2	0	4-59/4-60	0
2-1, 2-2	0	4-61/4-62	0
3-1 to 3-4	0	4-63/4-64	0
3A-1, 3A-2	0	4-65 to 4-69/4-70	0
3B-1/3B-2	0	4-71 to 4-73/4-74	0
3C-1/3C-2	0	4-75/4-76	0
3D-1/3D-2	0	4-77 to 4-79/4-80	0
3E-1/3E-2	0	4-81/4-82	0
3F-1/3F-2	0	4-83 to 4-85/4-86	0
3G-1, 3G-2	0	4-87/4-88	
4-1/4-2		4-89/4-90	0
4-3 to 4-9/4-10		4-91/4-92	0
4-11/4-12	0	4-93/4-94	0
4-13 to 4-15/4-16	0	4-95/4-96	0
4-17/4-18	0	4-97/4-98	0
4-19/4-20	0	4-99/4-100	0
4-21/4-22	0	4-101 to 4-103/4-104	0
4-23/4-24	0	4-105/4-106	0
4-25/4-26	-	4-107/4-108	0
4-27/4-28	0	4-109 to 4-115/4-116	0
4-29 to 4-31/4-32	0	4-117/4-118	
4-33/4-34	0	4-119/4-120	0

LIST OF EFFECTIVE PAGES (Cont)

Page No.	Change No.	Page No.	Change No.
4-121 to 4-123/4-124 4-125/4-126 4-127 to 4-129/4-130	0	4-133/4-134	0

Contact Officer: D Cdts 4-4

© 1998 DND/MDN Canada

FOREWORD

1. Course Training Plan (CTP) for Royal Canadian Air Cadets Level Two training is issued on authority of the Chief of Defence Staff and is based on the Course Training Standard (CTS), A-CR-CCP-265/PT-001.

2. This publication is effective upon receipt and supersedes A-CR-CCP-267/PH-001 dated 1997-01-15.

3. Suggestions for changes shall be forwarded through normal channels to National Defence Headquarters (NDHQ), Attention: Director Air Cadets.

PREFACE

1. This CTP was developed by a team of cadet training development officers working for the Director Cadets in collaboration with Region Headquarters, Area Cadet Officers (Air) and squadron officers from each region.

2. This publication is for the use of air cadet squadron training officers and their staffs in planning and conducting the mandatory support squadron training programme.

3. This CTP is an integral part of a performance-oriented system of training. It is the third document in the squadron programme and identifies Enabling Objectives (EOs) within the Performance Objectives (POs). Each EO defines in precise terms what skill the individual trainee must demonstrate to achieve the final PO.

4. A more detailed explanation of the Canadian Forces Individual Training System and how it applies to cadets can be found in the training management guide, A-CR-CCP-272/PF-001 (under development).

CONTENTS

	PAGE
CHAPTER 1 – GENERAL	
Outline of Training	
Conduct of Training	
Use of CTP	
Annex A – Course Summary	1A-1/1A-2
Annex B – Suggested Course Timetable	1B-1/1B-2
CHAPTER 2 – COURSE MANAGEMENT DETAILS	2-1
Aim	
Critical Requirements	
CHAPTER 3 – ASSESSMENT OF CADETS	
General.	
Specific Assessment Guidelines	
Grading.	
Re-testing	
Progress Monitoring	
Unsatisfactory Course Progress	
Course Reporting	
Annex A – PO 401 Drill Assessment Form	3A-1
Table of Conversion	
Annex B – PO 403 Uniform Inspection Form	3B-1/3B-2
Annex C – PO 405 Air Cadet Fitness Programme – Test Record Chart	3C-1/3C-2
Annex D – PO 410 Effective Speaking Marking Guide	3D-1/3D-2
Annex E – PO 414 Principles of Flight	3E-1/3E-2
Annex F – PO 416 Propulsion	3F-1/3F-2
Annex G – DND 1964 – Cadet Information Sheet	3G-1
CHAPTER 4 – PERFORMANCE OBJECTIVE	4-1/4-2
401 Drill	4-1/4-2
402 Drill Instruction – not allocated for Level Two	
403 General Cadet Knowledge	
404 Citizenship	
405 Physical Fitness	
406 Sensible Living	

CONTENTS (Cont)

PAGE

407 First Aid – not allocated	
408 Leadership	
409 Instructional Techniques – not allocated for Level Two	
410 Effective Speaking	
411 Aircraft Identification – not allocated for Level Two	
412 Aeronautical Facilities – not allocated for Level Two	
 413 Meteorology – not allocated for Level Two	
414 Principles of Flight	
415 Airframe Structures – not allocated for Level Two	
416 Propulsion	
417 Navigation – not allocated for Level Two	
418 Radio Communications	
419 Aircrew Survival	
420 Training Duties – not allocated for Level Two	
421 Range – not allocated for Level Two	4-135/4-136

CHAPTER 1

GENERAL

OUTLINE OF TRAINING

1. **Description of Need.** The Air Cadet Mandatory and Mandatory Support Programmes include training in leadership, citizenship, physical fitness and aviation subjects. A need exists to build on training received in Level One and to provide some more opportunities for cadets to gain experience and knowledge by performing the duties of an air cadet.

- 2. **Scope.** The following subject areas will be covered:
 - a. Drill PO 401.
 - b. General Cadet Knowledge PO 403.
 - c. Citizenship PO 404.
 - d. Physical Fitness PO 405.
 - e. Sensible Living PO 406.
 - f. Leadership PO 408.
 - g. Effective Speaking PO 410.
 - h. Principles of Flight PO 414.
 - j. Propulsion PO 416.
 - k. Radio Communications PO 418.
 - m. Aircrew Survival PO 419.

3. **Programme Design.** This programme is designed to be completed during mandatory and mandatory support training time. Mandatory training is training conducted to achieve POs outlined in the CTS. It takes place over 25 training sessions. Mandatory support training is training conducted outside regular training sessions and assists in achieving the objectives of mandatory training.

- 4. Local headquarters training for Level Two is based on:
 - a. 30 training sessions (one per week) consisting of:
 - (1) 25 sessions dedicated to Proficiency Level Two, and
 - (2) five sessions used at the squadron commander's direction; and
 - b. eight mandatory support training days allocated as follows:
 - (1) one day gliding familiarization flying,

- (2) two days bush weekend exercise,
- (3) two days citizenship,
- (4) two days sports, and
- (5) one day annual inspection.
- 5. **Suggested Course Timetable.** Annex B of this chapter contains a suggested timetable for completion of this course.

CONDUCT OF TRAINING

- 6. **Method of Achieving Objectives.** The cadets shall be taught through the following methods:
 - a. Lecture Method. A formal or semi-formal discourse in which the instructor presents a series of events, facts or principles, or explores a problem or explains relationships.
 - **b.** Discussion Method. A method in which group discussion techniques are used to reach instructional objectives.
 - **c. Demonstration Method.** A method of instruction where the instructor, by actually performing an operation or doing a job, shows the student what to do, how to do it and through explanations, brings out why, where and when it is done.
 - d. Performance Method. A method in which the student is required to perform, under controlled conditions, the operations, skill or movement being taught.
 - e. Study Assignment Method. A method in which the instructor assigns readings in books, periodicals, manuals or handouts; requires the completion of a project or research paper; or prescribes problems and exercises for the practice of a skill.
- 7. As the majority of the POs are skilled-related and hands-on, an experimental learning approach is essential.

USE OF CTP

8. This CTP shall be used by all Royal Canadian Air Cadet squadrons as the primary authority covering the organization and conduct of Proficiency Level Two training.

		COURSE SUMMARY	
	PERFORMANCE OBJECTIVES	MANDATORY TRAINING PERIODS	MANDATORY SUPPORT TRAINING
401	Drill	16	one day – annual inspection
403	General Cadet Knowledge	11	
404	Citizenship	5	two activities (two days)
405	Physical Fitness	1	two activities (two days)
406	Sensible Living	3	
408	Leadership	6	
410	Effective Speaking	9	
414	Principles of Flight	6	one gliding familiarization day for PO's
416	Propulsion	5	414, 416 inclusive. (See note below).
418	Radio Communications	2	I
419	Aircrew Survival	3	one weekend exercise (two days)
		<u>67</u>	
	Commanding Officer's (CO's) Periods	23	
	Total	90	8 Mandatory Support Training Days

Note: If the squadron is not serviced by a gliding site, contact the Regional HQ/RCA Ops O for an alternate, but equivalent activity.

SUGGESTED COURSE TIMETABLE

ESCADRON 777

AIR CADETS DE L'AIR HORAIRE/TIMETABLE

ANNEE YEAR 91-92

MANDATORY TRAINING - ENTRAÎNEMENT OBLIGATOIRE

			F		ÉRIODE	1	ł		ÉRIODE	2	F		PÉRIODE	3	REMA QUE
TIME	/HEU	RE		T	- 1935		L		- 2015			-	- 2115	-	REMA
LEVEL	./NIVE	AU	1	2	3	4	1	2	3	4	1	2	3	4	\vdash
SEPT.	8	1	403 01	403 01	401 01		403 02	403 02	401 02		401 03	CO 01	403 01		
SEI	27	2	40 03	401 01	403 02		403 04	403 03	408 01		401 02	403 04	408 02		
	4	3	403 05	401 02	403 03		404 01	403 05	401 03		401 01	CO 02	416 01		
BER	:	4	403 06	403 06	401 04		404 02	403 06	408 03		401 04	CO 03	408 04		
остовея	18	5	CO 01	401 03	CO 01		403 08	403 06	401 05		403 09	403 06	416 02		
Ŭ	25	6	403 07	401 04	408 05		403 07	403 06	401 06		403 07	CO 04	CO 02		
	-	7	403 eval	406 01	406 01		CO 02	408 01	408 05		401 05	408 01	416 03		
£	8	8	CO 03	401 05	CO 03		410 01	408 02	401 06		401 06	408 03	CO 04		
NOVEMBER	15	9	421 01	401 04	408 06		410 01	408 04	408 07		401 07	408 04	416 04		
Ş	22	10	421 02	CO 05	CO 05		CO 04	418 01	402 01		401 08	418 02	416 04		
	29	11	421 03	404 01	402 02		421 03	404 02	405 01		401 09	404 03	416 05		[
	ω	12	421 04	401 06	404 01		421 05	404 04	402 03		401 10	404 04	416 eval		Γ_
DECEMBER	5	13	415 01	401	CO 06		415 02	405 01	404 01		401 11	CO 06	CO 07		Ľ
DEC	30	14	415 03	CO 07	404 01		415 03	CO 08	402 03		401 12	CO 09	404 01		[
	ē	15	415 03	401 08	409 01		415 04	410 01	402 03		401 13	410 02	409 01		[
ARY	12	16	415 eval	410 02	402 03		CO 05	406 02	406 02		401	410 03	402 03		
JANUARY	24	17	411 01	401 09	409 02		411 02	CO 10	417 01		411 03	CO 11	CO 08		
ì	31	18	CO 06	401 10	409 03		CO 07	416 01	417 02		401 15	416 02	417 03		Γ_
	~	19	411 eval	CO 12	409 04		412 01	416 03	417 04		412 01	416	CO 09		Γ_
ARY	14	20	412 03	401	409 05		412 04	416 eval	409 05		401	CO 13	417 04		
FEBRUARY	21	21	412 04	CO 14	409 06		412 04	414	409 06		401	414	417 eval		
Ħ	28	22	406 01	401	409 07		406 01	414 03	409 07		406 01	414 04	CO 10		
	9	23	CO 08	410	418 01		405 01	410 05	418 01		401	414	419 01		
MARCH	13	24	CO 09	401 eval	409 08		CO 10	406 03	406 03		401	410 05	409 08		
ž	27	25	CO 11	401 eval	409 08		419 01	410 05	419 02		401 20	410 05	409 08		
	m	26	419	414	CO 11		419 03	CO 15	418 02		CO 12	CO 16	418 02		
ي	10	27	419	eval 401	418 03		419 05	419 01	419 03		401 21	419 02	419 03	L	
APRIL	17	28	04 CO 13	eval 419 03	<u> </u>		401	CO	419 04		401 21	CO 18	419 05		1
	24	29	CO 14	CO	419 06		21 401 eval	17 CO	419		401 eval	со	co		1
~	-	30	CO	19 CO	CO		CO	20 CO	07 CO		CO	21 CO	12 CO		1
MAY	-		15_	22	13		16	23	14		17	24	15		1
MONTH	DATE	WEEK					I	L						L	<u> </u>

CHAPTER 2

COURSE MANAGEMENT DETAILS

AIM

1. The aim of the Proficiency Level Two course is to train a cadet to perform the duties of a Level Two cadet as detailed in **Air Cadet Specifications.**

CRITICAL REQUIREMENTS

2. **Course Duration.** The duration of this course is 25 training sessions plus the following exercises during mandatory support training time:

- a. 1 September to 30 June one familiarization flying day (gliding, Canadian Force (CF) or other), and one weekend exercise;
- b. 1 September to 31 December two 1-day exercises; and
- c. 1 January to 30 June two 1-day exercises.
- 3. In addition, five training sessions may be allocated at the discretion of the squadron commanding officer CO.
- 4. In summary, the course is composed of the following:
 - a. 30 training sessions (one per week) -
 - (1) 25 sessions dedicated to Proficiency Level Two, and
 - (2) five sessions used at the squadron commander's discretion; and
 - b. eight mandatory support training days.
- 5. **Instructor Allocation.** The following are required:
 - a. Training officer.
 - b. Officer instructor course training officer.
 - c. Level IV qualified cadet instructors.

6. **Course Capacity.** The course capacity will be dependent on the resources available at each squadron. As well, enrolment will remain in accordance with the squadron's designated quota.

- 7. **Facility Requirements.** Squadrons should seek access to the following facilities in order to conduct this course:
 - a. area to conduct drill instruction;
 - b. classroom space;
 - c. a range; and

d. area to conduct sports activities.

8. **Equipment and Personnel Support.** During the course, there is one aircrew survival exercise designed to allow a Level Two cadets to apply knowledge of survival in the field. The training support requirements are as follows:

- a. Transportation Bus, panel vans (as available);
- b. sleeping bags;
- c. two radios;
- d. tents suitable for command posts and accommodations;
- e. fresh or dry rations (as available); and
- f. Additional Equipment as Available axes, shovels, rope, lanterns and coleman stoves.

9. **Citizenship Training.** Practical citizenship training must be conducted at the squadron. A cadet must participate in a minimum of two activities over the training year. One of those two must be an activity related to preserving the environment. These activities are to be conducted during mandatory support training time and are counted as the designated exercises detailed in paragraph 2, Critical Requirements and Chapter 1, paragraph 4b. Practical citizenship activities may include, but are not limited to the following:

- a. **Community.** The following apply:
 - (1) The Terry Fox Run;
 - (2) Legion Poppy Day;
 - (3) Remembrance Day Parade;
 - (4) Christmas Seal Campaign;
 - (5) Santa Claus Parade;
 - (6) hospital volunteer;
 - (7) senior citizen home visits;
 - (8) city dedication ceremonies; and
 - (9) assistance with civic events.
- b. **Environment.** The following apply:
 - (1) community garbage clean-up projects;
 - (2) assisting members of the community return recycables;
 - (3) park maintenance; and
 - (4) any local initiative towards preserving the environment.

CHAPTER 3

ASSESSMENT OF CADETS

GENERAL

- 1. **Course Assessment.** A pass/fail assessment of each cadet will be based on:
 - a. successfully meeting the standards of the POs as stated in Chapter 4 of this CTP; and
 - b. the cadet's overall behaviour.
- 2. **PO Assessment.** Completion of POs will be evaluated by:
 - a. Performance Checks (PCs); and
 - b. Tests of Supporting Knowledge (TSKs).

3. **PCs.** All POs will be assessed using PCs. POs not able to be assessed practically shall be evaluated by a TSK. These tests can be oral or written, although it is recommended they be oral. The pass mark is 60 per cent.

SPECIFIC ASSESSMENT GUIDELINES

4. **PO 401.** At the end of all training a practical test for PO 401 will be administered. Attached in Annex A of this chapter is the checklist of drill movements to be completed and the assessment guide.

5. **PO 403.** To pass PO 403 the cadet must complete all the EOs in this PO. The cadet's standard of dress and deportment will be a reflection of the individual's pride in and loyalty to the Royal Canadian Air Cadets. Dress and deportment must be monitored for the duration of the course and poor behaviour in this regard should be reflected in the comments section on the Cadet Academic Record (Annex G). If uniform is to be assessed for inter-flight competition purposes, use the evaluation form in Annex B of this chapter.

6. **PO 404.** In order to meet the standard in PO 404 the cadet must participate in a minimum of two citizenship events over the duration of the course. One of those two must be an activity related to preserving the environment, for example, helping people deliver recycables, garbage clean-up of parks or local areas, tree planting, etc. There are many local programmes to which cadets can contribute.

7. **PO 405.** Air Cadet Fitness Programme (ACFP) testing will be conducted once a year to determine the cadets' level of physical fitness. Cadets must participate in one team sports activity with the squadron during the training year. Regardless of previous certification, cadets should complete ACFP testing. Participation in the ACFP testing helps to satisfy one of the aims of the cadet sports programme: promoting working together and encouraging others.

8. **PO 406.** There is no evaluation for this PO, although attendance of lectures is required.

9. **PO 408.** There will be no evaluation for this PO as the contents serve merely to introduce the cadet to the ideas of leadership.

10. PO 410. The cadet must deliver a three-minute prepared speech ensuring effective communication of ideas by speaking clearly and displaying proper dress and deportment. An evaluation form is enclosed in Annex D for completion of this PO. The cadet must speak on any subject; the impromptu speech at EO 410.02 serves as preparation for the three-minute prepared speeches.

11. **PO 414.** Cadets must respond to oral questions on the contents of PO 414. They should use a model to illustrate their answers. Answers do not have to be detailed but cadets must respond correctly to questions on Bernoulli's Principle. The questions are contained in Annex E of this chapter.

12. **PO 416.** The cadet must respond correctly to oral questions on this PO. Answers do not have to be detailed. The questions are contained in Annex F of this chapter.

13. **PO 418.** The cadet will use radio voice procedure to correctly recite the phonetic alphabet and numbers.

14. **PO 419.** The cadet will participate in a weekend survival exercise. Attendance is the minimum requirement for this PO.

GRADING

15. POs 403, 404, 405, 406, 408, 414, 416, 418 and 419 will not be graded. They will be assessed as pass/fail only. POs 401 and 410 will be graded.

- 16. Level Two Grading. Grades are defined as:
 - a. A Above Standard Performance. The following apply:
 - (1) received a grade of 80 per cent or greater in POs 401 and 410;
 - (2) obtained a pass on nine of nine remaining Level Two POs; and
 - (3) enthusiastically approached all tasks, helped others achieve POs and participated actively in all aspects of squadron life.
 - b. **B Standard Performance.** The following apply:
 - (1) received a grade of 60 per cent or greater in POs 401 and 410;
 - (2) obtained a minimum of eight remaining Level Two POs; and
 - (3) approached all tasks enthusiastically.
 - c. C Minimum Performance. The following apply:
 - (1) received a minimum grade of 60 per cent or greater in POs 401 and 410;
 - (2) obtained a minimum of six of nine remaining Level Two POs; and
 - (3) displayed inappropriate behaviour at some time during the course.
 - d. **F Fail.** The following apply:
 - (1) the cadet did not receive a minimum of 60 per cent on POs 401 and 410;
 - (2) the cadet received a Fail on a minimum of five of nine remaining Level Two POs; and
 - (3) the cadet failed to present a minimum standard of deportment and behaviour expected of Level Two cadets.

RE-TESTING

17. A cadet who fails a PC or TSK will be permitted a supplemental attempt to pass. Failure of a supplemental attempt constitutes failure of that PO (see paragraphs 25 to 28 for further details). If, in the judgement of the CO, unusual circumstances exist, a further attempt may be granted. The details shall be recorded on the cadet's file.

PROGRESS MONITORING

- 18. Continuous monitoring of a cadets' progress is required at the squadron in order to provide the following:
 - a. early warning of a cadets' difficulties; and
 - b. feedback on the effectiveness of training.
- 19. Mechanisms used for this purpose include the following:
 - a. cadet interviews; and
 - b. enabling checks.

20. **Cadet's Progress File.** Progress files will be used to record observations on a cadets' performance. The course training officer will ensure that forms are included to record:

- a. completion of and attendance at essential training activities required by POs/EOs;
- b. accumulated performance results for each PO;
- c. observations on performance for each assessment element;
- d. observations on behaviour; and
- e. counselling forms.

21. Cadets experiencing difficulty in any area of performance are to be counselled with regard to the nature of their shortcomings. Corrective action will be suggested.

22. **Cadet Interviews.** Cadet interviews will be carried out by the course training officer. There will be a minimum of one interview per training year.

23. Any areas of weakness will be identified during these interviews.

24. **Enabling Checks.** Short quizzes based on training received during the course should be conducted regularly. These quizzes can act as early warnings of training deficiencies and should reduce the number of re-tests.

UNSATISFACTORY COURSE PROGRESS

- 25. Unsatisfactory course progress is indicated by:
 - a. failure of a PO; and/or
 - b. inappropriate behaviour.

- 26. All PO failures will be submitted to the CO of the squadron for consideration. The CO will review:
 - a. the seriousness of the failure;
 - b. performance on related POs;
 - c. indications of any earlier trouble and action taken;
 - d. overall course performance; and
 - e. feasibility of a re-test.
- 27. The CO or training officer will make a recommendation for either a re-test or failure.
- 28. In addressing inappropriate behaviour on the part of a cadet, COs should follow normal counselling procedures.

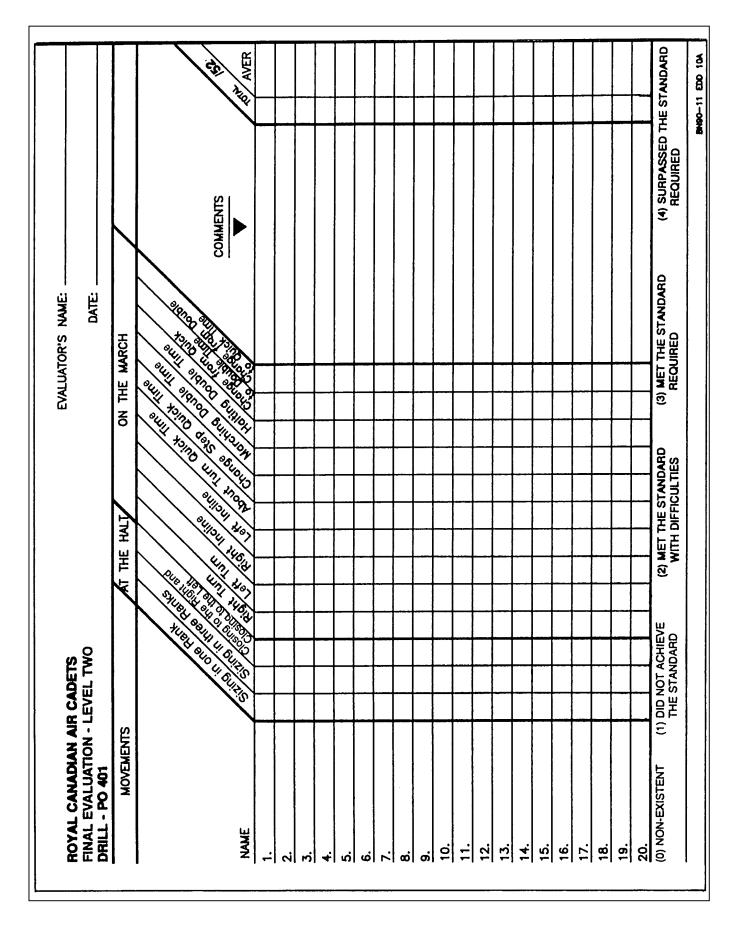
COURSE REPORTING

29. Academic records will be prepared on each cadet. Enclosed in Annex G is the Cadet Academic Record where a cadet's success or failure in a course will be recorded.

30. The Cadet Academic Record will indicate a "Pass" or "Fail".

31. The Academic Record will contain a narrative description of the cadet's performance on the course including specific details regarding:

- a. any POs in which the cadet demonstrated exceptional ability; and
- b. any POs in which the cadet had difficulty.
- 32. The narrative may contain:
 - a. general comments on overall conduct;
 - b. a descriptive narrative on -
 - (1) any exceptional conduct, or
 - (2) any inappropriate conduct resulting in counselling action; and
 - c. any recommendations for future courses/employment.



A-CR-CCP-267/PH-001 ANNEX A, CHAPTER 3

TABLE OF CONVERSION

/52	%	/52	%	/52	%	/52	%
1	1	15	29	29	56	43	83
2	4	16	31	30	58	44	84
3	6	17	33	31	60	45	86
4	8	18	35	32	61	46	88
5	10	19	36	33	63	47	90
6	11	20	38	34	65	48	92
7	13	21	40	35	67	49	94
8	15	22	42	36	69	50	96
9	17	23	44	37	71	51	98
10	19	24	46	38	73	52	100
11	21	25	48	39	75		
12	23	26	50	40	77		
13	25	27	52	41	79		
14	27	28	54	42	81		

UNIFORM	INSPECTION	EVALUATI	ON FORM/
INSPECTION	ON MENSUELI	LE DES UN	IFORMES

FLIGHT/ SECTION:	MONTH/ MOIS:				FLIGH [%] SECT		ç
PRESENT/ PRESENCES: ()				es, Dressing, e nue, aligneme			
ABSENT/ ABSENCES: ()					, 0.0.)		
EXCUSED WITH LEAVE/ EXCUSES: ()							
NAME/NOMS	wedge/ kepi /1	hair cheveux /2	jacket/ jacket /2	badges/ écussons /1	pants/ pantalon /2	boots/ bottes /2	TOTAL/ TOTAL /10
1. Remarks/							
Remarques:							
2. Remarks/							
Remarques: 3.							
Remarks/							
Remarques: 4.	1	1		1			
 Remarks/ Remarques:	1			1			
5.							
Remarks/ Remarques:						I	
6.							
Remarks/ Remarques:							
7.							
Remarks/ Remarques:							
8.							
Remarks/ Remarques:							
9.							
Remarks/ Remarques:							
10.							
Remarks/ Remarques:							
11. Bomarka/							
Remarks/ Remarques:							
12.							
Remarks/ Remarques:							
13.							
Remarks/ Remarques:							
14.							
Remarks/ Remarques:							
15. Bomarko/							
Remarks/ Remarques:							
16. Bewerke/							
Remarks/ Remarques:						· · ·	
17.							
Remarks/ Remarques:						· · ·	
18. Bomarka/							
Remarks/ Remarques:		T	[· · · · · ·		· · · · · ·	
19. Remarks/							
Remarques:		1					
20.							
Remarks/ Remarques:							
EVALUATOR/				COMMANDER			

	Á	ir Cado			Progra ecord	
Name of Cadet:		R	ank:			
LHQ Training Level: 1 2	3 4 5	5 S	quadron	:		
Age at Time of Testing:		S	ex: N	1 F		
Date of Test:	Badg	ge Awarded	: Exce	l - Gold	- Silver	- Bronzo
Activity	Raw Score		Level c	of Achiev	ement	
		Excellence	Gold	Silver	Bronze	Partic.
Push-Ups						
Shuttle Run (seconds)						
Partial Curl-Ups						
Standing Long Jump (cm)						
50 m Run (seconds)						
50 m Aun (5800mus)						

A-CR-CCP-267/PH-001 ANNEX D, CHAPTER 3

Cadets name	9:				
1. ONE-MI	NUTE IMPROMPT	U PRESE	NTATION (EO 410.02))	
	Main ideas Development Conclusion	/3 /2 /3	Voice Appearance Attitude	/3 /2 /2	
Commonte				Total	/15
Date:			Evaluator:		
2. THREE-	MINUTE PREPAR	ED PRES	ENTATION (PO 410.0	5)	
	Introduction	/2	Voice	/3	
	Development Conclusion	/3	Appearance Attitude	/2 /3	
	Development	/3		/3 /2	(22
	Development Conclusion Coherence	/3 /2	Attitude Visual aid(s)	/3	/20
Comments _	Development Conclusion	/3 /2	Attitude Visual aid(s)	/3 /2	/20
Comments _	Development Conclusion Coherence	/3 /2	Attitude Visual aid(s)	/3 /2	/20
Comments _	Development Conclusion Coherence	/3 /2	Attitude Visual aid(s)	/3 /2	/20
Comments _	Development Conclusion Coherence	/3 /2	Attitude Visual aid(s)	/3 /2	/20
Comments _	Development Conclusion Coherence	/3 /2	Attitude Visual aid(s)	/3 /2	/20
Comments _	Development Conclusion Coherence	/3 /2	Attitude Visual aid(s)	/3 /2	/20

PO 414 – PRINCIPLES OF FLIGHT ORAL QUESTIONS

Instructions: Cadets are to respond correctly to questions using a model or diagram to illustrate their answer. Questions may be divided among cadets to accommodate large numbers, or cadets may be divided into teams.

Testing Aids: model aircraft and/or pictures of aircraft.

1. List the four forces that act on an aircraft in flight and show how they do so.

2. Illustrate and explain how lift is created by clearly identifying where the areas of high pressure and low pressure are as air passes over the wing of an aircraft.

- 3. State why the shape of an airfoil is important.
- 4. State and give examples of types of drag.
- 5. State and show the lateral axis of the aircraft.
- 6. State which flight control procedures roll. Around which axis does a plane roll?
- 7. Which flight control procedures pitch? Demonstrate an aircraft pitching with the model.
- 8. When an aircraft pitches, along which axis is the movement? Point it out on the model.
- 9. When an aircraft yaws, along which axis is the movement? Point it out.
- 10. Which flight control produces yawing? Demonstrate an aircraft yawing with the model.

PO 416 – PROPULSION ORAL QUESTIONS

Instructions: Cadets are to respond correctly to questions using a model or diagram to illustrate their answer. Questions may be divided among cadets to accommodate large numbers of cadets or cadets may be divided into teams.

Testing Aids: model aircraft and/or pictures of aircraft.

- 1. State the three types of engines.
- 2. Which one is used most commonly on small aircraft engines?
- 3. How are propellers shaped and why?
- 4. Identify the following components and explain their function:
 - intake valve
 - exhaust valve
 - spark plug
 - piston
 - cylinders
 - connecting rod
 - crank shaft
- 5. How does the turbo prop engine work and what is its main advantage?
- 6. Name the three different types of internal combustion engines.

7. Explain the four strokes of the four-stroke engine. Identify which components move during each stroke and the action that occurs.

8. List a function of oil and explain its purpose in an engine.

SHEET		-	-	ADMIN							FICER	ANNUAL INSPECTION	Pr-Ex-Ab	Pr-Ex-Ab	Pr-Ex-Ab	Pr-Ex-Ab	PrEx-Ab	Pr-Ex-Ab	Pr-Ex-Ab
ET INFORMATION (TEL. NO.	PARENT/GARDIAN	TRAINING SUPPLY	LEAVING						COMMANDING OFFICER	AWARDS							
DETS - CADI				-	REASON FOR LEAVING			ſ	 I			SUMMER TRAINING							
AIR CA	w	СПУ	SOS) = IVVe		DATE														
ROYAL CANADIAN AIR CADETS – CADET INFORMATION SHEET	FIRST NAME		CLEARANCE DATE (S0S)	CHECK	ADDITIONAL (Squadron)							OPTIONAL COURSES							
	SURNAME		REGISTRATION DATE (TOS)	CF - 810 UNIFORM	MANDATORY (minimum)	SUMMER TRAINING	1	Familiarization	Introductory Specialty	Advanced Specialty	Advanced Specialty	AIR CADETS FITNESS PROGRAM							
nationale			<u>H</u>	BIRTH C.	MAND (min)	PROFICIENCY LEVEL	-	2	e i	4	5	ATTENDANCE %	-						
	HEALTH NUMBER	ADDRESS	DOB	CF - 1168	PREREQUISITES	RANK	Corporal	Sergeant	Flight Sorgeant	WO 2	WO 1	YEAR							

CADET'S NAME			MANDATORY TRAINING	MANDATORY TRAINING SQUADRON		
0)				_	Lovel 1 Ves	No C Final Wark
401 Drill	8	410 Effective Speaking	- E -	Comments		
		411 Aircraft Identification	.			
403 General Cadet Knowledge	%	412 Aeronautical Facilities	ties P-F			
404 Citizenship	P F	415 Airframe Structure	P - F			
405 Physical Fitness	P - F	419 Aircrew Survival				
406 Sensible Living	P - F	421 Shooting/Range	Р – F	Cadet		Level Officer
19 10				12	Level 2 Ves	No C Final Mark
401 Drift	%	408 Leadership	ь- F	Comments		
		410 Effective Speaking				
403 General Cadet Knowledge	%	414 Principles of Flight	۲ ۲ ۲			
404 Citizenship	P - F	416 Propulsion				
405 Physical Fitness	P - F	418 Radio Communication				
406 Sensible Living	Ъ- F	419 Aircrew Survival	ц. Ц.	Cadet		Level Officer
19 to			TENET 3	E 13	Lovel 3 Ves	No A B C F
401 Drill	à	408 Leadership	ц 1 С	Comments		
	% 1	409 Instructional	2			
		i ecriniques	פי נ			
404 Cititonahio		4 lo Propuision				
AUD PRYSICAL FILLIOSS	- L 1 2 (4 18 Kadio Communication				
406 Sensible Living	r - r	419 Aircrew Survival	4-4	Cadet		Level Officer
19				1.4	Lavel & Yes	No 🗌 🚽 Final Mark
401 Drill	P - F					
402 Drill Instruction	P - F	409 Instructional				
404 Citizonship	P - F	Techniques	%			
405 Physical Fitness	P - F	413 Meteorology	L L L			
406 Sensible Living	L L L	417 Navigation	. L. 1			
		419 Aircrew Survival	. u. . d.			
408 Leadership	%	420 Training Duties	Р - F	Cadat		l aval Officar
CommantsRecommandations						
					•	

CHAPTER 4: LESSON SPECIFICATIONS COURSE TITLE: LEVEL TWO

PO TRAINING SUMMARY

CTS: A-CR-CCP-265/PC-001 401 DRILL PERFORMANCE – Execute foot drill at the halt and on the march.

A. CTP TRAINING

EO	PERFORMANCE STATEMENTS	NUMBER OF PERIODS
01	Execute foot drill movements at the halt and on the march (Review/Practise).	2
02	Execute sizing in one, two and three ranks.	1
03	Execute left (right) turns and left (right) inclines on the march in quick time.	1
04	Execute the about turn on the march in quick time.	1
05	Execute foot drill on the march (Review/Practise).	1
06	Execute marching and halting in double time, changing from double time to quick time and changing from quick time to double time.	1
07	Execute foot drill movements on the march (Review/Practise).	1
08	Execute the change step on the march in quick time.	1
09	Execute the movements required for closing to the left or right.	1
10	Execute foot drill movements at the halt and on the march.	3
	Testing	3
	TOTAL	16

B. MANDATORY SUPPORT TRAINING

CTS: A-CR-CCP-265/PC-001

STANDARD – The cadet must take part in the squadron's annual inspection.

	ER 4: LESSON SPECIFICATIONS E TITLE: LEVEL TWO		CTS NUMBER: A-CR-CCP-265/PC-001							
	EO AND TEACHING POINTS			TRAINING DETAILS						
	DRILL: 401.01	5.		TIME – Two 35-minute periods.						
1.	PERFORMANCE - Execute foot drill movements at the halt	6.		METHOD/APPROACH:						
2. a. b. 3.	the march. CONDITIONS: Given – words of command; and Denied – assistance. STANDARD – The cadet will execute the following drill ents in accordance with references: formation of a squad; position of attention; position of stand-at-ease; stand easy;	7.	b.	Review; Practise/repeat; and Individual correction. SUBSTANTIATION: Drill teaches air cadets obedience, steadiness and self-reliance, makes them alert and gives them a smart bearing. Well taught and executed drill develops the individual pride and esprit de corps necessary for the foundation of successful training. Squad formations are essential to maintain control and ensure uniformity throughout training. REFERENCES: A-PD-201-000/PT-000, Canadian Forces Manual of Drill and Ceremonial; and						
e.	stand-at-ease from attention;		b.	Level Two Handbook.						
f. g. h.	attention from stand-at-ease; stand easy from stand-at-ease; open and close order march;	9.		TRAINING AIDS – NA. 10. LEARNING AIDS – NA.						
j. k.	paces forward and to the rear; left (right) and about turns at the halt;	11		TEST DETAILS – NA.						
m.	marching, halting in quick time;	12		REMARKS:						
n. p.	wheeling; stepping out and stepping short;		a. b.	These two lessons are designed to review all movements taught in Proficiency Level One. Be sure to correct basic skills.						

CHAPTER 4: LESSON SPECIFICATIONS

COURSE TITLE: LEVEL TWO

CTS NUMBER: A-CR-CCP-265/PC-001

COURSE IIILE: LEVEL IWO	CIS NUMBER: A-CR-CCP-265/PC-001
DRILL: 401.01 (cont)	
q. mark time, forward and halt in quick time;	
r. saluting with the hand at the halt;	
s. saluting with the hand on the march; and	
t. paying compliments with the squad on the march.	
4. TEACHING POINTS – Review explanations of movements if necessary.	

COUR	SE TITLE: LEVEL TWO	CTS NUMBER: A-CR-CCP-265/PC-001
	EO AND TEACHING POINTS	TRAINING DETAILS
	DRILL: 401.02	5. TIME – One 35-minute period.
1. ranks.	PERFORMANCE - Execute sizing in one,	, two and three 6. METHOD/APPROACH:
2.	CONDITIONS:	a. Demonstrate/explain/execute/repeat; and
a.	Given – words of command; and	 b. Individual correction. 7. SUBSTANTIATION – Sizing is executed to make the squad look more unifor
b.	Denied – assistance.	and to allot designated positions in the squad.
3.	STANDARD – The cadet will:	
a.	Execute sizing in single rank in accordance with	ith references by: 8. REFERENCES:
	(1) executing a right turn;	 A-PD-201-000/PT-000, Canadian Forces Manual of Drill and Ceremonia Articles 227, 229 and 230; and
	(2) observing the standard pause;	h Lovel Two Handhook
	(3) sizing in relation to others in the squad shoulder dressing;	9. TRAINING AIDS – Assistant 10. LEARNING AIDS – Diagram
	(4) numbering;	instructor. movements.
	(5) stepping one pace forward if an odd nun one pace backward if an even number;	
	(6) executing a right turn if an odd number of even number; and	or a left turn if an required to execute a drill movement as ordered.
	(7) stepping off in quick time, reforming the new position.	
b.	Execute sizing in three ranks in accordance by:	a. Sizing in two ranks does not have to be taught unless the squad regular forms up in two ranks. Otherwise, mention to the cadets that it is an optic available in sizing a squad.
	(1) executing a right turn;	b. Be sure to check the details in the reference for this lesson.
l		N

CHAPTER 4: LESSON SPECIFICATIONS

COURSE TITLE: LEVEL TWO

CTS NUMBER: A-CR-CCP-265/PC-001

COURS	E IIILE: LEVEL IWO	CTS NUMBER: A-CR-CCP-265/PC-001
	DRILL: 401.02 (cont)	
	(2) observing the standard pause;	
	(3) sizing in relation to others in the squad;	
	(4) executing an open order march;	
	(5) numbering;	
	(6) taking a step backward if an even number;	
	(7) executing a right turn if an odd number, or a left turn if an even number; and	
	(8) stepping off in quick time and reforming threes, assuming the new position.	
I. n three i	TEACHING POINTS – When sizing in a single rank, to reform ranks:	
a.	number one remains the right-hand person of the front rank;	
b.	number three becomes the right-hand person of the centre rank; and	
C.	number five becomes the right-hand person of the rear rank.	

		ER 4: LESSON SPECIFICATIONS E TITLE: LEVEL TWO	CTS NUMBER: A-CR-CCP-265/PC-001					
		EO AND TEACHING POINTS	TRAINING DETAILS					
		DRILL: 401.03	5. TIME – One 35-minute period.					
1. inc	lines	PERFORMANCE – Execute left (right) turns and left (right) on the march.	6. METHOD/APPROACH:					
2.		CONDITIONS:	a. Demonstrate/explain/execute/repeat; andb. Individual correction.					
	a.	Given – words of command; and	 SUBSTANTIATION – Turns on the march are executed to change direction on the march. 					
	b.	Denied – assistance.						
3.		STANDARD – The cadet will:	8. REFERENCES:					
	a.	Execute a left turn on the march in accordance with references by:	a. A-PD-201-000/PT-000, Canadian Forces Manual of Drill and Ceremonial, Article 314; and					
		(1) bending the right knee and turning 90 degrees to the left;	b. Level Two Handbook.					
		(2) pivoting on the left foot;	9. TRAINING AIDS – Assistant 10. LEARNING AIDS – NA.					
		(3) keeping the body steady;	instructor.					
		(4) taking a 15-inch check pace; and						
		5) continuing to march in quick time. Execute a right turn on the march in accordance with eferences by:	11. TEST DETAILS – Each cadet will be checked independently and will required to execute a drill movement as ordered.					
	b.							
		(1) bending the left knee and turning 90 degrees to the right;	12. REMARKS:					
		(2) pivoting on the right foot and the heel of the left foot;	a. Stress basic skills, posture, etc.					
		(3) keeping the body steady;	b. Movements should be taught by numbers.					
		(4) taking a 15-inch check pace; and						

CHAPTER 4: LESSON SPECIFICATIONS

COURSE TITLE: LEVEL TWO

CTS NUMBER: A-CR-CCP-265/PC-001

COUR	RSE TITLE: LEVEL TWO	CTS NUMBER: A-CR-CCP-265/PC-001
	DRILL: 401.03 (cont)	
	(5) continuing to march in quick time.	
4.	TEACHING POINTS:	
a.	The incline is executed using the same movements.	
b.	Cadence for turns is the same as that for quick time – 120 paces per minute.	
c.	See standard for the exact steps involved in this movement.	

COURS	SE TITLE: LEVEL TWO			CTS NUMBER: A-CR-CCP-265/PC-001
	EO AND TEACHING POINTS			TRAINING DETAILS
	DRILL: 401.04	5.		TIME – One 35-minute period.
1. quick tir	. PERFORMANCE – Execute the about turn on the march in 6 juick time.			METHOD/APPROACH:
2.	CONDITIONS:		a. b.	Demonstrate/explain/execute/repeat; and Individual correction.
a.	a. Given – words of command; and			SUBSTANTIATION – Turns are executed to change direction on the march.
b.	Denied – assistance.			
3. march i a. b. c. d. e. 4. 4. b.	STANDARD – The cadet will execute an about turn on the n accordance with references by: taking a 15-inch check pace; pivoting on the sole of the right foot to turn 90 degrees to the right; pivoting on the sole of the right foot again to turn 90 degrees to the right; keeping arms at the sides as for the position of attention; and stepping off in quick time with the left foot, swinging the arms. TEACHING POINTS: Timing is essential. When a blank file of one cadet exists in a squad, the blank file cadet shall commence to step short on the cautionary word of command, "RETIRE", and execute the about turn with the new leading rank on the executive word, "TURN".	9. 11. requ	a. b. uireo a. b.	REFERENCES: A-PD-201-000/PT-000, Canadian Forces Manual of Drill and Ceremonial, Article 316; and Level Two Handbook. TRAINING AIDS – NA. 10. LEARNING AIDS – NA. TEST DETAILS – Each cadet will be checked independently and will be d to adopt a drill position as ordered. REMARKS: Stress basic skills, posture, etc. Movement should be taught by numbers.

CHAPT	ER 4: LESSON SPECIFICATIONS									
COURS	E TITLE: LEVEL TWO		CTS NUMBER: A-CR-CCP-265/PC-001							
	EO AND TEACHING POINTS			TRAINING	DETAI	LS				
	DRILL: 401.05	5.		TIME – One 35-minute period.						
1.	PERFORMANCE – Execute foot drill on the march.	6.		METHOD/APPROACH:						
2.	CONDITIONS:		a.	Review;						
a.	Given – words of command; and		b.	Practise/repeat; and						
b.	Denied – assistance.	7.	c.	Individual correction.						
3. STANDARD – The cadet will execute the following drill movements in accordance with references:				SUBSTANTIATION – NA.						
a.	sizing in one, two and three ranks;									
b.	left (right) turns and left (right) inclines on the march; and	8.		REFERENCES:						
C.	about turns on the march.		a.	A-PD-201-000/PT-000, Canadian Articles 227, 229, 230, 314 and 31		Manual of Drill and Ceremonial,				
4. TEACHING POINTS – Review explanations of movements if necessary.			b.	Level Two Handbook.						
		9.		TRAINING AIDS – NA.	10.	LEARNING AIDS – NA.				
		11.		TEST DETAILS – NA.						
		12.		REMARKS:						
			a.	This lesson is designed to review a	all mover	ments taught in 401.01 to 401.04.				
			b.	Be sure to correct all errors in basi	c skills.					
		1								

COURSE TITLE: LEVEL TWO

	EO AND TEACHING POINTS	TRAINING DETAILS
	DRILL: 401.06	5. TIME – One 35-minute period.
1.	PERFORMANCE – Execute the following drill movements:	6. METHOD/APPROACH:
a.	marching and halting in double time;	a. Demonstrate/explain/execute/repeat; and
b.	changing from double time to quick time; and	b. Individual correction.
C.	changing from quick time to double time.	7. SUBSTANTIATION – Double time is normally executed when in sports or survival gear. It provides a faster means of arriving at a designated area and promotes
2.	CONDITIONS:	physical fitness.
a.	Given – words of command; and	
b.	Denied – assistance.	8. REFERENCES:
3. require	STANDARD – The cadet will execute the drill movements for marching in double time in accordance with references by:	a. A-PD-201-000/PT-000, Canadian Forces Manual of Drill and Ceremonial, Articles 303, 318 and 319; and
a.	stepping off on the balls of the feet with easy swinging strides;	b. Level Two Handbook.
b.	inclining the body slightly forward;	9. TRAINING AIDS – Assistant 10. LEARNING AIDS – NA. instructor.
c.	bending the arms at the elbows;	
d.	keeping the hands closed;	
e.	maintaining dressing by the directing flank;	11. TEST DETAILS – Each cadet will be checked independently and will be required to execute a drill movement as ordered.
f.	halting when the left foot is forward and on the ground and completing two check paces before assuming the position of attention;	
g.	changing to quick time by:	
	(1) shortening the pace to 30-inches, and	12. REMARKS – NA.

COURSE TITLE: LEVEL TWO

CC	JURS	E TITLE: LEVEL TWO	CTS NUMBER: A-CR-CCP-265/PC-001
		DRILL: 401.06 (cont)	
		(2) completing four more paces in double time and then breaking into quick time; and	
	h.	changing back into double time by stepping off in double time with the left foot when the command is given.	
4.		TEACHING POINTS:	
	a.	It is normal to change to quick time before ordering the halt from double time.	
	b.	Dressing is very important. It is usually difficult for cadets to maintain dressing in double time. Stress that double time is generally used wearing sports gear. However, a knowledge of it is important.	
L			1

	ER 4: LESSON SPECIFICATIONS			
COURS	E TITLE: LEVEL TWO	1		CTS NUMBER: A-CR-CCP-265/PC-001
	EO AND TEACHING POINTS			TRAINING DETAILS
	DRILL: 401.07	5.		TIME – One 35-minute period.
1. march.	PERFORMANCE - Execute foot drill movements on the	6.		METHOD/APPROACH:
2.	CONDITIONS:		a. b.	Review; Practise/repeat; and
a.	Given – words of command; and		с.	Individual correction.
b.	Denied – assistance.	7.		SUBSTANTIATION - NA.
3. moveme	STANDARD – The cadet will execute the following drill ents in accordance with references:			
a.	sizing in one, two and three ranks;			
b.	left (right) turns and left (right) inclines on the march;	8.		REFERENCES:
c.	about turns on the march;		a.	A-PD-201-000/PT-000, Canadian Forces Manual of Drill and Ceremonial, Articles 227, 229, 230, 303, 314, 316, 318 and 319; and
d.	marching and halting in double time; and		b.	Level Two Handbook.
e.	changing to (from) double time from (to) quick time.			
4. necessa		9.		TRAINING AIDS – NA. 10. LEARNING AIDS – NA.
		11.		TEST DETAILS – NA.
		12.		REMARKS:
			a.	This lesson is designed to review all movements taught in 401.01 to 401.07;
			b.	Be sure to correct all errors in basic skills.

	ER 4: LESSON SPECIFICATIONS SE TITLE: LEVELTWO		CTS NUMBER: A-CR-CCP-265/PC-001
COURS	EO AND TEACHING POINTS		TRAINING DETAILS
		<i>c</i>	
	DRILL: 401.08	5.	TIME – One 35-minute period.
1. quick tir	PERFORMANCE – Execute the change step on the march in me.		METHOD/APPROACH:
2.	CONDITIONS:	a. b.	Demonstrate/explain/execute/repeat; and Individual correction.
a.	Given – words of command; and	7	SUBSTANTIATION – The change step is executed when someone is out of
b.	Denied – assistance.	step w	ith the squad. It ensure uniformity of step.
3. march i	STANDARD – The cadet will execute the change step on the n quick time in accordance with references by:		
a.	completing a 15-inch check pace;	8.	REFERENCES:
b.	forcing the weight forward on the left foot;	a.	A-PD-201-000/PT-000, Canadian Forces Manual of Drill and Ceremonial, Article 308; and
C.	bending the right knee in double time and placing it smartly beside the left foot;	b.	Level Two Handbook.
d. e.	cutting the arms to the sides; and shooting the left foot forward in a 15-inch check place as the right foot hits the ground.	9. instruc	TRAINING AIDS – Assistant 10. LEARNING AIDS – NA. stors.
4. in doub	TEACHING POINTS – The timing is counted as left, right, left le time.	11. execut	TEST DETAILS – Each cadet will be checked independently and required to te a drill movement as ordered.
		12. a. b.	REMARKS: This class should be taught by numbers. As many assistant instructors as possible should be used because cadets usually find this movement difficult to execute.

CHAPTER 4: LESSON SPECIFICATIONS	
COURSE TITLE: LEVEL TWO	CTS NUMBER: A-CR-CCP-265/PC-001
EO AND TEACHING POINTS	TRAINING DETAILS
DRILL: 401.09	5. TIME – One 35-minute period.
 PERFORMANCE – Execute the movements required for closing to the left or right. CONDITIONS: Given – words of commands; and Denied – assistance. 	 6. METHOD/APPROACH: a. Demonstration/explain/execute/repeat; and b. Individual correction.
 3. STANDARD – The cadet will execute closing to the left or right in accordance with references by: a. bending the left (right) knee and carrying the foot to the left (right) and placing it smartly on the ground with the insides of 	
 the heels 10 inches apart; b. keeping arms at the sides; c. balancing the weight of the body; and d. bending the knee of the other leg and carrying the foot to the left (right) and placing it smartly by the foot that moved first. 4. TEACHING POINTS – Paces left (right close march shall not be ordered when the distance required to move exceeds eight paces. When the distance is greater, the squad shall be turned and marched the required distance. 	Instructor.
	12. REMARKS – Check basic skills.

	IER 4: LESSON SPECIFICATIONS SE TITLE: LEVEL TWO			CTS NUMBER: A-CR-CCP-265/PC-001				
EO AND TEACHING POINTS				TRAINING DETAILS				
	DRILL: 401.10	5.		TIME – Three 35-minute periods.				
1. and on	PERFORMANCE – Execute foot drill movements at the halt the march.	6.		METHOD/APPROACH:				
2. a.	CONDITIONS: Given – words of command and;		a. b.	Review; Practise/repeat; and				
b. 3.	Denied – assistance. STANDARD – The cadet will execute the following drill	7.	C.	Individual correction. SUBSTANTIATION – NA.				
a.	sizing in one, two and three ranks;	8.		REFERENCES:				
b. c.	closing to the left or right; left (right) turns and inclines on the march;	0.	a.	A-PD-201-000/PT-000, Canadian Forces Manual of Drill and Ceremonial Articles 215, 227, 229, 230, 303, 308, 314, 316, 318 and 319; and				
d. e.	about turn on the march; changing step on the march in quick time;		b.	Level Two Handbook.				
f. g. 4.	marching, halting in double time; and changing to (from) double time from (to) quick time. TEACHING POINTS – Review explanations of movements if	9.		TRAINING AIDS – NA. 10. LEARNING AIDS – NA.				
necess	ary.	11.		TEST DETAILS – NA.				
		12.	a. b.	REMARKS: This lesson is designed as a review of movements taught in 401.01 to 401.10, and Be sure to correct errors in basic skills.				

A-CR-CCP-267/PH-001

PO 402

(Not allocated)

PO TRAINING SUMMARY

CTS:	A-CR-CCP-265/PC-001
403	GENERAL CADET KNOWLEDGE
	PERFORMANCE – Demonstrate pride in and loyalty to the squadron and the Royal Canadian Air Cadets.

CTP TRAINING

EO	PERFORMANCE STATEMENTS	NUMBER OF PERIODS
01	Discuss the requirements for Proficiency Level Two.	1
02	Discuss the cadet responsibilities of the Department of National Defence (DND) and the Air Cadet League.	1
03	Identify the rank insignia of the Royal Canadian Sea Cadets.	1
04	Identify the rank insignia of the Royal Canadian Army Cadets.	1
05	Discuss the summer training options available through Air cadets.	1
06	Participate in a trivia game about Canadian aviation history.	5
<u> </u>	TOTAL	10

СН	IAPT	ER 4: LESSON SPECIFICATIONS	
CC	URS	E TITLE: LEVEL TWO	CTS NUMBER: A-CR-CCP-265/PC-001
		EO AND TEACHING POINTS	TRAINING DETAILS
		GENERAL CADET KNOWLEDGE: 403.01	5. TIME – One 35-minute period.
1. Lev	vel Tv	PERFORMANCE – Discuss the requirements for Proficiency vo.	6. METHOD/APPROACH – Lecture/discussion.
2.		CONDITIONS: Given – an outline of courses; and	 SUBSTANTIATION – Cadets should know what training options are available so that they can plan a future in the organization.
	a. b.	Denied – NA.	
3. Pro	oficie	STANDARD – The cadet will discuss the requirements for ncy Level Two by:	8. REFERENCES – Level Two Handbook.
	a.	identifying the courses that must be completed; and	
	b.	identifying the eligibility requirements for summer camps upon completion of Level Two.	9. TRAINING AIDS – Level Two 10. LEARNING AIDS – NA.
4.		TEACHING POINTS:	Handbook.
	a.	Content of Level Two.	
	b.	Recommendation for rank upon completion.	11. TEST DETAILS – NA.
	C.	Optional activities throughout the year.	
			12. REMARKS:
			a. Give a brief introduction to the training options available in Level Three.
			b. Encourage cadets to ask questions so they have a good understanding of the training year to come.

-	IER 4: LESSON SPECIFICATIONS SE TITLE: LEVEL TWO	CTS NUMBER: A-CR-CCP-265/PC-001			
	EO AND TEACHING POINTS	TRAINING DETAILS			
	GENERAL CADET KNOWLEDGE: 403.02	5. TIME – One 35-minute period.			
1.	PERFORMANCE – Discuss the cadet responsibilities of:	6. METHOD/APPROACH – Lecture/discussions.			
a.	DND; and				
b.	the Air Cadet League of Canada.	 SUBSTANTIATION – Knowledge of DND and the Air Cadet League helps the cadet understand more about the organization. 			
2.	CONDITIONS:				
a.	Given – NA;	8. REFERENCES:			
b.	Denied – NA.				
3.	STANDARD – The cadet will:	a. Level Two Handbook; andb. Air Cadet League Handbook.			
a.	discuss the role of the DND in the Air Cadet organization;				
b.	identify the Director of Cadets;	9. TRAINING AIDS – A chart of the 10. LEARNING AIDS – A handout. channels of communication between the			
c.	discuss the role of the National Air Cadet League of Canada;	Air Cadet League and DND.			
d.	discuss the role of the provincial branch of the Air Cadet League;	11. TEST DETAILS – The cadet will respond to questioning on the subject m			
e.	discuss the role of the local branch of the Air Cadet League; and	A trivia game is sufficient to test this material.			
f.	identify the president of the national, provincial and local branches of the Air Cadet League.				
		12. REMARKS:			
		a. This class is designed to be informative. A lot of detail is not necessary.			
		b. Encourage discussion.			

GENERAL CADET KNOWLEDGE: 403.03 (cont) TEACHING POINTS: a. Responsibilities of DND: (1) supply items (ie, uniforms); (2) transportation as authorized; (3) facilities for summer camps; and (4) officers for Annual Inspections. b. Responsibilities of National Air Cadet League: (1) working with DND on Air Cadet issues; (2) providing and supervising local sponsors; (3) providing training accommodations not provided by DND; and (4) arranging some recreational programs. c. The provincial level supervises the activities of all Air Cadet units in their respective areas. d. Responsibilities of the local level: (1) forms the backbone of the league; (2) finances squadrons; (3) ensures squadrons are properly managed; (4) ensures squadrons have a meeting place;	OURS	SE TITLE: LEVEL TWO
 Responsibilities of DND: supply items (ie, uniforms); transportation as authorized; facilities for summer camps; and officers for Annual Inspections. Responsibilities of National Air Cadet League: working with DND on Air Cadet issues; providing and supervising local sponsors; providing training accommodations not provided by DND; and arranging some recreational programs. Responsibilities of the local level: forms the backbone of the league; forms the squadrons; ensures squadrons are properly managed; ensures squadrons have a meeting place; 		GENERAL CADET KNOWLEDGE: 403.03 (cont)
 (1) supply items (ie, uniforms); (2) transportation as authorized; (3) facilities for summer camps; and (4) officers for Annual Inspections. b. Responsibilities of National Air Cadet League: (1) working with DND on Air Cadet League: (1) working with DND on Air Cadet issues; (2) providing and supervising local sponsors; (3) providing training accommodations not provided by DND; and (4) arranging some recreational programs. c. The provincial level supervises the activities of all Air Cadet units in their respective areas. d. Responsibilities of the local level: (1) forms the backbone of the league; (2) finances squadrons; (3) ensures squadrons are properly managed; (4) ensures squadrons have a meeting place; 		TEACHING POINTS:
 (2) transportation as authorized; (3) facilities for summer camps; and (4) officers for Annual Inspections. b. Responsibilities of National Air Cadet League: (1) working with DND on Air Cadet League: (2) providing and supervising local sponsors; (3) providing training accommodations not provided by DND; and (4) arranging some recreational programs. c. The provincial level supervises the activities of all Air Cadet units in their respective areas. d. Responsibilities of the local level: (1) forms the backbone of the league; (2) finances squadrons; (3) ensures squadrons have a meeting place; 	a.	Responsibilities of DND:
 (3) facilities for summer camps; and (4) officers for Annual Inspections. Responsibilities of National Air Cadet League: (1) working with DND on Air Cadet issues; (2) providing and supervising local sponsors; (3) providing training accommodations not provided by DND; and (4) arranging some recreational programs. C. The provincial level supervises the activities of all Air Cadet units in their respective areas. d. Responsibilities of the local level: (1) forms the backbone of the league; (2) finances squadrons; (3) ensures squadrons are properly managed; (4) ensures squadrons have a meeting place; 		(1) supply items (ie, uniforms);
 (4) officers for Annual Inspections. b. Responsibilities of National Air Cadet League: (1) working with DND on Air Cadet issues; (2) providing and supervising local sponsors; (3) providing training accommodations not provided by DND; and (4) arranging some recreational programs. c. The provincial level supervises the activities of all Air Cadet units in their respective areas. d. Responsibilities of the local level: (1) forms the backbone of the league; (2) finances squadrons; (3) ensures squadrons are properly managed; (4) ensures squadrons have a meeting place; 		(2) transportation as authorized;
 b. Responsibilities of National Air Cadet League: (1) working with DND on Air Cadet issues; (2) providing and supervising local sponsors; (3) providing training accommodations not provided by DND; and (4) arranging some recreational programs. c. The provincial level supervises the activities of all Air Cadet units in their respective areas. d. Responsibilities of the local level: (1) forms the backbone of the league; (2) finances squadrons; (3) ensures squadrons are properly managed; (4) ensures squadrons have a meeting place; 		(3) facilities for summer camps; and
 (1) working with DND on Air Cadet issues; (2) providing and supervising local sponsors; (3) providing training accommodations not provided by DND; and (4) arranging some recreational programs. (4) arranging some recreational programs. c. The provincial level supervises the activities of all Air Cadet units in their respective areas. d. Responsibilities of the local level: (1) forms the backbone of the league; (2) finances squadrons; (3) ensures squadrons are properly managed; (4) ensures squadrons have a meeting place; 		(4) officers for Annual Inspections.
 (2) providing and supervising local sponsors; (3) providing training accommodations not provided by DND; and (4) arranging some recreational programs. c. The provincial level supervises the activities of all Air Cadet units in their respective areas. d. Responsibilities of the local level: (1) forms the backbone of the league; (2) finances squadrons; (3) ensures squadrons are properly managed; (4) ensures squadrons have a meeting place; 	b.	Responsibilities of National Air Cadet League:
 (3) providing training accommodations not provided by DND; and (4) arranging some recreational programs. c. The provincial level supervises the activities of all Air Cadet units in their respective areas. d. Responsibilities of the local level: (1) forms the backbone of the league; (2) finances squadrons; (3) ensures squadrons are properly managed; (4) ensures squadrons have a meeting place; 		(1) working with DND on Air Cadet issues;
 and (4) arranging some recreational programs. c. The provincial level supervises the activities of all Air Cadet units in their respective areas. d. Responsibilities of the local level: (1) forms the backbone of the league; (2) finances squadrons; (3) ensures squadrons are properly managed; (4) ensures squadrons have a meeting place; 		(2) providing and supervising local sponsors;
 c. The provincial level supervises the activities of all Air Cadet units in their respective areas. d. Responsibilities of the local level: (1) forms the backbone of the league; (2) finances squadrons; (3) ensures squadrons are properly managed; (4) ensures squadrons have a meeting place; 		
 units in their respective areas. d. Responsibilities of the local level: (1) forms the backbone of the league; (2) finances squadrons; (3) ensures squadrons are properly managed; (4) ensures squadrons have a meeting place; 		(4) arranging some recreational programs.
 forms the backbone of the league; finances squadrons; ensures squadrons are properly managed; ensures squadrons have a meeting place; 	C.	
 (2) finances squadrons; (3) ensures squadrons are properly managed; (4) ensures squadrons have a meeting place; 	d.	Responsibilities of the local level:
 (3) ensures squadrons are properly managed; (4) ensures squadrons have a meeting place; 		(1) forms the backbone of the league;
(4) ensures squadrons have a meeting place;		(2) finances squadrons;
		(3) ensures squadrons are properly managed;
		(4) ensures squadrons have a meeting place;
(5) assists in fund raising; and		(5) assists in fund raising; and

	SSON SPECIFICATIONS	
		CTS NUMBER: A-CR-CCP-265/PC-001
	RAL CADET KNOWLEDGE: 403.02 (cont)	
(6) ide	entifies examples of community groups such as:	
(a)	Rotary Clubs,	
(b)	Lions,	
(c)	Air Force Association,	
(d)	Legions, and	
(e)	Kiwanis.	

СНАРТ	ER 4: LESSON SPECIFICATIONS				
COURSE TITLE: LEVEL TWO		CTS NUMBER: A-CR-CCP-265/PC-001			
EO AND TEACHING POINTS		TRAINING DETAILS			
GENERAL CADET KNOWLEDGE: 403.03		5. TIME – One 35-minute period.			
1. PERFORMANCE – Identify the rank insignia of the Royal Canadian Sea Cadets.		6. METHOD/APPROACH – Lecture/demonstration/discussion.			
2. a.	CONDITIONS: Given – rank badges of the sea cadets; and	 SUBSTANTIATION – Cadets will be attending tri-service functions and should be able to identify sea and army cadet ranks. This is a measure of respect and reflects well on air cadets. 			
b.	Denied – NA.				
3. structur	STANDARD – The cadet will correctly identify the rank e of the Royal Canadian Sea Cadets.				
4.	TEACHING POINTS:	a. Level Two Handbook; andb. A-CR-CCP-990/PT-001, Dress Regulations for Royal Canadian Sea, Army and			
a.	Able Cadet;	Air Cadets.			
b.	Leading Cadet;	9. TRAINING AIDS – Rank badges 10. LEARNING AIDS – Rank badges of the Royal Canadian Sea Cadets. of the Royal Canadian Sea Cadets.			
C.	Cadet Qualified Petty Officer Second Class;				
d.	Cadet Petty Officer Second Class;				
e.	Cadet Qualified Petty Officer First Class;	11. TEST DETAILS – Each cadet should be capable of identifying the ranks of Royal Canadian Sea Cadets.			
f.	Cadet Petty Officer First Class;	Noyal Canadian Sea Cadels.			
g.	Cadet Chief Petty Officer Second Class; and				
h.	Cadet Chief Petty Officer First Class.	12. REMARKS – If possible, invite a neighbouring member of a sea cadet corps to instruct this class. It will make the class more interesting for the cadets.			

CHAPTER 4: LESSON SPECIFICATIONS					
COURSE TITLE: LEVEL TWO	CTS NUMBER: A-CR-CCP-265/PC-001				
EO AND TEACHING POINTS	TRAINING DETAILS				
GENERAL CADET KNOWLEDGE: 403.04	5. TIME – One 35-minute period.				
1. PERFORMANCE – Identify the rank insignia of the Royal Canadian Army Cadets.	6. METHOD/APPROACH – Lecture/demonstration/discussion.				
 2. CONDITIONS: a. Given – rank badges of the Army Cadets; and b. Denied – NA. 	7. SUBSTANTIATION – Cadets will be attending tri-service functions and should be able to identify sea and army cadet ranks. This is a measure of respect and reflects well on air cadets.				
3. STANDARD – The cadet will correctly identify the rank structure of the Royal Canadian Army Cadets.	8. REFERENCES: a. Level Two Handbook; and				
4. TEACHING POINTS:	b. A-CR-CCP-990/PT-001, Dress Regulations for Royal Canadian Sea, Army and				
a. Lance Corporal;	Air Cadets.				
b. Corporal;	. TRAINING AIDS – Rank badges 10. LEARNING AIDS – Rank badges f the Royal Canadian Army Cadets.				
c. Master Corporal;					
d. Sergeant;					
e. Warrant Officer;	11. TEST DETAILS – Each cadet should be capable of visually identifying the ranks of the Royal Canadian Army Cadets.				
f. Master Warrant Officer; and	Tanks of the Royal Canadian Army Cadets.				
g. Chief Warrant Officer.					
	12. REMARKS – If possible, invite a neighbouring member of an army cadet corps to instruct this class.				

СН	IAPT	ER 4: LESSON SPECIFICATIONS					
COURSE TITLE: LEVEL TWO			CTS NUMBER: A-CR-CCP-265/PC-001				
	EO AND TEACHING POINTS			TRAINING	DETAI	LS	
		GENERAL CADET KNOWLEDGE: 403.05	5.	TIME – One 35-minute period.			
1. ava	ailable	PERFORMANCE – Discuss the summer training options through the Air Cadets.	6.	METHOD/APPROACH:			
2.		CONDITIONS:	a.	a. Lecture; andb. Discussion.			
	a.	Given – NA.	D. 7.		ld know	what camp options are available to	
	b.	Denied – NA.		that they can plan to attend.		what camp options are available to	
3. opt	tions	STANDARD – The cadet will discuss the summer training available through the Air Cadets by:					
	a.	identifying the eligibility requirements for summer camps upon completion of Level Two; and	8.	REFERENCES – Level Two Handb	ook.		
	b.	identifying the eligibility requirements for summer camps upon completion of Level Three and above.					
4.		TEACHING POINTS:	9.	TRAINING AIDS – NA.	10.	LEARNING AIDS:	
	a.	Identify the summer camps available.			a.	Information on summer camps; and	
	b.	Identify the aims of summer camp courses.			b.	List of items to be brought to	
	C.	Talk about what to expect at summer camp, such as routine, staffing and activities.	11.	TEST DETAILS – Cadets will be r	-	camp. to respond orally to questioning on	
	d.	List the items to be brought to camp.		ect matter.	oquirou		
			12. will be in	REMARKS – Conduct the class as formed of camp requirements.	s a disci	ussion session during which cadets	

CHAPTER 4: LESSON SPECIFICATIONS	
COURSE TITLE: LEVEL TWO	CTS NUMBER: A-CR-CCP-265/PC-001
EO AND TEACHING POINTS	TRAINING DETAILS
GENERAL CADET KNOWLEDGE: 403.06	5. TIME – Five periods of 35 minutes.
1. PERFORMANCE – Participate in a trivia game about Canadian aviation history.	6. METHOD/APPROACH – A-CR-CCP-267/PH-001, Trivia Game.
 CONDITIONS – Given: Canadian aviation trivia game; and Level Two Handbook chapter on aviation history. STANDARD – The cadet must correctly answer three trivia questions during the course of the game. TEACHING POINTS – All teaching points are found on the reverse side of the trivia cards. These facts are to be read aloud to the cadets as the game is played. 	
	9. TRAINING AIDS – Aviation Trivia 10. LEARNING AIDS – Aviation Game. Trivia Game. Trivia Game. 11. TEST DETAILS – The cadets must respond correctly to three questions. They can have as many chances as they wish.
	 12. REMARKS: a. The instructor must have a good understanding of how the game operates and how best to divide the group into teams. b. The instructor must be prepared to read the answer on the back of the card to the class so that it is informative and all participants learn aviation facts. c. This is an excellent game to play on the bus while waiting for gliding/familiarization flights.

PO TRAINING SUMMARY

СТ	S:	A-CR-CCP-265/PC-001
404	4	CITIZENSHIP
		PERFORMANCE – Participate in squadron activities within the community, province and country.

A. CTP TRAINING

EO	PERFORMANCE STATEMENTS	NUMBER OF PERIODS
01	Describe the three types of government.	1
02	Describe the structure of the Canadian government.	1
03	Discuss the purposes of existing community groups.	1
04	Identify ways to preserve the environment.	2
	TOTAL	5

B. MANDATORY SUPPORT TRAINING

CTS: A-CR-CCP-265/PC-001

STANDARDS – The cadet will participate in squadron activities within the community, province and country by assisting with a minimum of two squadronsupported community activities. One of those two must be an activity related to preserving the environment.

CHAPTER 4:	LESSON SPECIFICATIONS

COURSE TITLE: LEVEL TWO		CTS NUMBER: A-CR-CCP-265/PC-001						
	EO AND TEACHING POINTS			TRAINING DETAILS				
	CITIZENSHIP: 404.01	5.		TIME – One 35-minute period.				
1.	PERFORMANCE – Describe the three types of government.	6.		METHOD/APPROACH:				
2.	CONDITIONS:		a.	Lecture; and				
a.	Given – NA; and		b.	Discussion.				
b.	Denied – assistance.	7.		SUBSTANTIATION:				
3. of gove	STANDARD – The cadet will describe the three different types mment by responding to questions on:		a.	A knowledge of the different forms of government provides a better understanding of how the Canadian system works.				
a.	the autocratic type of government;		b.	It promotes the attributes of good citizenship.				
b.	the democratic form of government; and	8.		REFERENCES – Level Two Handbook.				
c.	the oligarchy.							
4.	TEACHING POINTS:							
a.	Autocratic Government. The following apply:	9.		TRAINING AIDS: 10. LEARNING AIDS – Discussion.				
	(1) direction is in the form of command; and		a.	The Charter of Rights and Freedoms; and				
	(2) the government is controlled by one government, usually an absolute monarchy or a dictatorship.		b.	Charts outlining the different approaches.				
b.	Democratic/Participatory. The following apply:	11. sul		TEST DETAILS – Each cadet will be required to respond to questions on the t matter.				
	 country governed by the people who elect members to run the country; 							
	(2) the leader employs the resources of the people; and	12		REMARKS – Do not go into a lot of detail on the subject matter.				
	(3) two-way communication is predominant.	12	•					
		1						

COURSE TITLE: LEVEL TWO

COUR	SE TITLE: LEVEL TWO	CTS NUMBER: A-CR-CCP-265/PC-001
	CITIZENSHIP: 404.01 (cont)	
С.	Oligarchy. Power is in the hands of a few.	
d.	Canada is a democratic country. There is a Charter of Rights and Freedoms to ensure the following freedoms:	
	(1) freedom of speech;	
	(2) freedom of the press;	
	(3) freedom of assembly and association;	
	(4) freedom of religion;	
	(5) equality before the law; and	
	(6) the right to life, liberty, security and enjoyment of property.	

	ER 4: LESSON SPECIFICATIONS					265/PC 001
COURSE TITLE: LEVEL TWO EO AND TEACHING POINTS		CTS NUMBER: A-CR-CCP-265/PC-001 TRAINING DETAILS				
	EO AND TEACHING POINTS	_			DETAI	
	CITIZENSHIP: 404.02	5.		TIME – One 35-minute period.		
1. Govern	PERFORMANCE – Describe the structure of the Canadian ment.	6.		METHOD/APPROACH:		
2.	CONDITIONS:		a.	Lecture; and		
a.	Given – NA; and	7.	b.	Discussions. SUBSTANTIATION:		
b.	Denied – assistance.	/.				
3. Canadi	STANDARD – The cadet will describe the structure of the an Government by responding to questions on:	e	a.	A knowledge of the different branch better understanding of how the Ca		e Canadian Government provides a system works.
a.	the Federal System. The following apply:	b	b.	A good citizen supports the der participant.	nocratic	process by becoming an active
	(1) provincial governments – 10 provinces, two territories; and	8.		REFERENCES – Level Two Handb	ook.	
	(2) federal government based in Ottawa, Ontario.					
b.	the three branches of the Federal Government and the Queen's representative:	9. the s	struc	TRAINING AIDS – A diagram of ture and responsibilities.	10. а.	LEARNING AIDS: Discussion; and
	(1) the Executive Branch;				b.	A handout on the structure of government.
	(2) the Legislative Branch; and	11.		TEST DETAILS – Each cadet will b	e requir	red to respond to questioning on the
	(3) the Judicial Branch.	subje	ect n	natter.	·	
4.	TEACHING POINTS:					
a.	The Provincial and Territorial Governments are responsible for:	12.		REMARKS – Avoid too much detail	I.	
	(1) education;					
	(2) child welfare;					
		<u> </u>				

25	RSE TITLE: LEVEL TWO
	CITIZENSHIP: 404.02 (cont)
	(3) highways; and
	(4) health care.
•	The Federal Government is responsible for:
	(1) citizenship;
	(2) foreign policy;
	(3) postal services; and
	(4) currency.
с.	The Executive Branch of the Federal Government includes:
	(1) the Prime Minister;
	(2) the Cabinet; and
	(3) the Public Service.
1.	The Legislative Branch of the Federal Government is the law- making branch and consists of:
	(1) the Senate; and
	(2) the House of Commons.
e.	The Judicial Branch of the Federal Government is the law enforcement branch, and consists of:
	(1) the RCMP;
	(2) provincial police forces;

	LESSON SPECIFICATIONS	CTS NUMBER: A-CR-CCP-265/PC-001
	CITIZENSHIP: 404.02 (cont)	
(3)	municipal police;	
(4)	the Supreme Court of Canada;	
(5)	provincial courts; and	
(6)	Magistrate Courts.	

CTS NUMBER: A-CR-CCP-265/PC-001
TRAINING DETAILS
·
5. TIME – One 35-minute period. 6. METHOD/APPROACH: a. Lecture; and b. Discussion. 7. SUBSTANTIATION: a. A knowledge of existing community groups provides a knowledge of community services available. b. A knowledge of such groups encourages cadets to support and become involved in their community. 8. REFERENCES – Level Two Handbook. 9. TRAINING AIDS: a. Handouts on the different organizations; and b. Their different uniforms. 11. TEST DETAILS – Each cadet will be required to respond to oral questions on the subject matter. 12. REMARKS: a. It will be the instructor's responsibility to get information on existing community groups. b. Indicate that many of these community groups support air cadet squadrons. c. Use local examples and local references.

-	CHAPTER 4: LESSON SPECIFICATIONS COURSE TITLE: LEVEL TWO CTS NUMBER: A-CR-CCP-265/PC-001				
EO AND TEACHING POINTS			TRAINING DETAILS		
	CITIZENSHIP: 404.04			TIME – Two 35-minute periods.	
1.	PERFOR	RMANCE – Identify ways to preserve the environment.	6.	METHOD/APPROACH:	
2.	CONDIT	IONS:	a.	Lecture;	
a.	Given –	NA; and	b.	Discussion; and	
b.	Denied -	- assistance.	c.	Group activity.	
3. contril		ARD – The cadet will correctly identify 10 ways to erving the environment.		SUBSTANTIATION – Preserving the environment is a concern of every Cadets must be able to identify ways in which they can actively participate in g programmes and activities which help the environment.	
4.	TEACHI	NG POINTS:	Tecyciin	g programmes and activities which help the environment.	
a.		old items that can be recycled by the /city/municipality:	8.	REFERENCES – Level Two Handbook.	
	(1) pap	pers;			
	(2) gla	SS;	9.	TRAINING AIDS – Local 10. LEARNING AIDS – NA.	
	(3) car	ns;		ets on recycling.	
	(4) car	dboard;			
	(5) pla	stics; and	11.	TEST DETAILS – The cadet must identify (orally or in written form) 10 ways to	
	(6) baç	gs.		the to saving the Earth. Specific local references to recycling should be included.	
b.	How can	a recycling be organized at:			
	(1) cad	dets;	12.	REMARKS:	
	(2) hor	me; and	a.	The instructor should collect local information on recycling programmes.	
	(3) sch	nool.	b.	The cadets should form groups and identify 50 ways to save the Earth. Each group could identify 10.	
			c.	Local newspaper articles can reflect many environmental "hot spots" that may be used to illustrate the importance of our concern for the environment around us.	

COURSE TITLE: LEVEL TWO	CTS NUMBER: A-CR-CCP-265/PC-001
CITIZENSHIP: 404.04 (cont)	
c. Fifty ways to save the Earth (group activity).	
d. Encourage cadets to actively participate in preserving the environment.	

CTS: A-CR-CCP-265/PC-001 405 PHYSICAL FITNESS PERFORMANCE – Participate in one team sports activity at the squadron and the ACFP.

A. CTP TRAINING

EO	PERFORMANCE STATEMENTS	NUMBER OF PERIODS
01	Participate in a discussion on the cadet sports programme	1
	TOTAL	1

B. MANDATORY SUPPORT TRAINING

CTS: A-CR-CCP-265/PC-001

STANDARD – The cadet will participate in:

- a. ACFP in accordance with specified references; and
- b. a minimum of one team sports activity in the training year.

COURSE TITLE: LEVEL TWO			CTS NUMBER: A-CR-CCP-265/PC-001				
EO AND TEACHING POINTS			TRAINING DETAILS				
		PHYSICAL FITNESS: 405.01	5.		TIME – One 35-minute period.		
1. spo	orts p	PERFORMANCE – Participate in a discussion on the cadet rogramme.	6.		METHOD/APPROACH – Cadet pa	articipatic	on/discussion.
2.	a.	CONDITIONS: Given:	 SUBSTANTIATION – It is important for a cadet to participate in exercises before sports events to reduce the risk of injury. 		a cadet to participate in stretching njury.		
		(1) appropriate personal equipment and clothing; and					
		(2) equipment as required.	8.		REFERENCES – NA.		
	b.	Denied – assistance.					
3. cad	det sp	STANDARD – The cadet will participate in a discussion on the ports programme by discussing:					
	a.	importance of fitness;	9.		TRAINING AIDS:	10.	LEARNING AIDS:
	b.	importance of stretching and how to lead stretching exercises;		a.	Demonstrations; and	a.	Sports events; and
	C.	the standards for the cadets sports programme; and		b.	Charts.	b.	Stretching exercises.
	d.	organizing team sports.	11.		TEST DETAILS – NA.		
4.		TEACHING POINTS:					
	a.	Stretching techniques for:	12.		REMARKS – Stress importance of	f stretchi	ng exercises.
		(1) legs;					
		(2) arms;					
		(3) neck; and					
		(4) torso.					

COURSE TITLE: LEVEL TWO

COURSE TITLE: LEVEL TWO		CTS NUMBER: A-CR-CCP-265/PC-001
	PHYSICAL FITNESS: 405.01 (cont)	
b.	Importance of consuming water before participating in sports events.	
с.	Cool down.	
d.	Explain the standard – cadets must participate in one sports event, and they have a responsibility to encourage others to participate.	
e.	Explain what ACFP is and when it will be conducted.	

CTS: A-CR-CCP-265/PC-001 406 SENSIBLE LIVING PERFORMANCE – Pursue a healthy and safe lifestyle.

CTP TRAINING SESSIONS

EO	PERFORMANCE STATEMENTS	NUMBER OF PERIODS
01	Pursue a healthy and safe lifestyle (Guest Lecturers).	3
	TOTAL	3

CHAP	TER 4: LESSON SPECIFICATIONS			
COUR	SE TITLE: LEVEL TWO	CTS NUMBER: A-CR-CCP-265/PC-001		
	EO AND TEACHING POINTS	TRAINING DETAILS		
	SENSIBLE LIVING: 406.01	5. TIME – Three 35-minute periods.		
1.	PERFORMANCE – Pursue a healthy and safe lifestyle.	6. METHOD/APPROACH – Guest lecturers.		
2.	CONDITIONS:			
a.	Given – a situation where cadets may apply knowledge; and	7. SUBSTANTIATION – It is important for cadets to know the principles of pursuing a healthy and safe lifestyle so that they can apply them.		
b.	Denied – assistance.			
3. lifestyl	STANDARD – The cadet will pursue a healthy and safe e by:	8. REFERENCES – As provided by guest lecturers.		
a.	practising the principles of personal hygiene and nutrition;			
b.	observing the rules and regulations of fire prevention;			
C.	complying with cadet regulations on the use of drugs;	9. TRAINING AIDS – Guest 10. LEARNING AIDS:		
d.	discussing the provisions of the young Protection Services; and	a. Lecture; and		
e.	identifying the dangers of health by the illicit or indiscriminate use of drugs and the effects of smoking.	b. Handouts.		
4.	TEACHING POINTS:			
a.	principles of personal hygiene and nutrition;			
b.	rules and regulations of fire prevention and fire safety; and	12. REMARKS:		
C.	cadet regulations on the use of drugs.	a. These classes should be conducted by guest lecturers.		
		b. If none are available then the class should be conducted by an officer.		
		c. The course is intended to be informational only, not moralistic.		
		d. Cover rules and regulations only. Do not tell the cadets how to live their lives.		

PO 407

(Not allocated)

PO TRAINING SUMMARY

CTS: A-CR-CCP-265/PC-001 408 LEADERSHIP PERFORMANCE – Lead subordinates.

CTP TRAINING

EO	PERFORMANCE STATEMENTS	NUMBER OF PERIODS
01	Identify the principles of leadership.	2
02	Identify the qualities of a leader.	1
03	Discuss the role of self-confidence, self-discipline and the leader.	1
04	Discuss the responsibilities and duties of a junior non-commissioned officer (NCO).	2
	TOTAL	6

СНАРТ	CHAPTER 4: LESSON SPECIFICATIONS					
COURS	E TITLE: LEVEL TWO	CTS NUMBER: A-CR-CCP-265/PC-001				
	EO AND TEACHING POINTS	TRAINING DETAILS				
	LEADERSHIP: 408.01	5. TIME – Two 35-minute classes.				
1.	PERFORMANCE – Discuss the principles of leadership.	6. METHOD/APPROACH – Lecture/discussion.				
2.	CONDITIONS:					
a.	Given – NA; and	7. SUBSTANTIATION – Level Two cadets will be placed in positions of responsibility on occasion. Knowledge of the principles of leadership will help the cadets complete their duties.				
b.	Denied – references.	cadets complete their duties.				
3. STANDARD – Cadets will correctly identify 10 of the principles of leadership and explain how they can apply them when completing duties at the squadron.						
4.	TEACHING POINTS:					
a.	Review definitions of leadership; and					
b.	Principles of leadership –	9.TRAINING AIDS – NA.10.LEARNING AIDS – NA.				
	(1) lead by setting a good personal example,					
	(2) know your cadets and look after their welfare,					
	(3) develop the qualities of leadership in your cadets,	11. TEST DETAILS – Verbal confirmation. In EO 410.02 the cadet will be asked to deliver a one-minute impromptu speech on the information covered in PO 408.				
	(4) make sound and timely decisions,	Topics are listed in EO 410.02.				
	(5) train your cadets to work as a team,					
	(6) communicate your ideas and thoughts clearly,	12. REMARKS:				
	(7) keep your cadets informed of all events,	a. Relate all the principles of leadership to the cadet's experience. Give concrete examples.				
	(8) take good personal initiatives,	b. Instructors are reminded to stress the most important principle: head by example.				

COURSE TITLE: LEVEL TWO

COURSE TITLE: LEVEL TWO	CTS NUMBER: A-CR-CCP-265/PC-001
LEADERSHIP: 408.01 (cont)	
(9) know what your strengths and weaknesses are and improve yourself, and	
(10) treat your cadets as you would like to be treated yourself.	

CHAPT	ER 4: LESSON SPECIFICATIONS					
COURSE TITLE: LEVEL TWO			CTS NUMBER: A-CR-CCP-265/PC-001			
EO AND TEACHING POINTS			TRAINING	DETAILS		
	LEADERSHIP: 408.02	5.	TIME – One 35-minute period.			
1.	PERFORMANCE – Discuss the qualities of a leader.	6.	METHOD/APPROACH – Lecture/c	discussion.		
2.	CONDITIONS:					
a.	Given – NA; and	7.	7. SUBSTANTIATION – NA.			
b.	Denied – references.					
3. by corr posses	3. STANDARD – The cadet will discuss the qualities of a leader by correctly identifying all qualities and providing an example of how possessing those qualities will assist cadets in completing their tasks.		REFERENCES – Level Two Hand	book.		
4.	TEACHING POINTS:					
a.	Qualities. The following apply:					
	(1) honesty;	9.	TRAINING AIDS – NA.	10. LEARNING AIDS – NA.		
	(2) sense of responsibility;					
	(3) confidence;					
	(4) enthusiasm;	11.	TEST DETAILS – Verbal confirmation	tion.		
	(5) dependability;					
	(6) patience;					
	(7) decisiveness;	12. leader.	REMARKS – Place the emphasi	is of instruction on the true qualities of a		
	(8) determination;					
	(9) loyalty; and					
	(10) courage.					

COURSE TITLE: LEVEL TWO

COURSE TITLE: LEVEL TWO	CTS NUMBER: A-CR-CCP-265/PC-001
LEADERSHIP: 408.02 (cont)	
b. Qualities that people mistakenly believe leaders must have:	
(1) physical stature;	
(2) toughness;	
(3) a drinking habit;	
(4) a tendency to make quick decisions;	
(5) aloofness;	
(6) genius;	
(7) independence; and	
(8) human qualities.	

CHAP	CHAPTER 4: LESSON SPECIFICATIONS				
COURSE TITLE: LEVEL TWO			CTS NUMBER: A	-CR-CCF	P-265/PC-001
EO AND TEACHING POINTS			TRAINING DETAILS		
LEADERSHIP: 408.03		5.	TIME – One 35-minute period.		
1. leaders	PERFORMANCE – Discuss the role of confidence in hip.	6.	METHOD/APPROACH – Lectur	e/discuss	sion.
2. a.	a. Given – NA; and		 SUBSTANTIATION – Cadets must understand how essential confidence is to be an effective leader. 		rstand how essential confidence is to
b. 3. should	Denied – references. STANDARD – The cadet will correctly identify what a leader have confidence in.	8. REFERENCES – Level Two Handbook.			
4. a.	TEACHING POINTS – Leaders must have confidence in: aim	9.	TRAINING AIDS – NA.	10.	LEARNING AIDS – NA.
b. c. d.	superiors; associates; subordinates; and	3.		10.	
e.	themselves.	11.	TEST DETAILS – NA.		
		12.	REMARKS – NA.		

	CHAPTER 4: LESSON SPECIFICATIONS			
COURSE TITLE: LEVEL TWO		CTS NUMBER: A-CR-CCP-265/PC-001		
EO AND TEACHING POINTS		TRAINING DETAILS		
LEADERSHIP: 408.04		5. TIME – Two 35-minute periods.		
1. PERFORMANCE – Discuss the duties and responsibilities of a junior NCO.		6. METHOD/APPROACH – Guided discussion.		
2. a. b.	CONDITIONS: Given – a situation where knowledge of the subject matter can be applied; and Denied – assistance.	7. SUBSTANTIATION – Level Two cadets will assume some NCO duties. A discussion about those duties and responsibilities will help cadets know how to approach their tasks.		
on the	STANDARD – The cadet will participate in a discussion on the and responsibilities of a junior NCO by responding to questions following:	8. REFERENCES – Level Two Handbook.		
a. b.	the difference between an officer's role and an NCO's; the chain of command;	9. TRAINING AIDS – NA. 10. LEARNING AIDS – NA.		
c. d.	dress and deportment of an NCO; approach to cadets (new recruits);			
e. f.	approach to senior NCOs; and duty rosters.	11. TEST DETAILS – Cadets will be checked independently to ensure they are carrying out duties as assigned.		
4.	TEACHING POINTS:			
a.	the officer/NCO relationship (as outlined in the Level Two Handbook);	12. REMARKS: a. These classes should be conducted as discussions.		
b.	identify the chain of command at the NCO level;	b. Duties for junior NCOs will vary by squadron.		
c. d.	dress and deportment of NCOs – lead by example; approach to cadets – FIRM, FAIR, FRIENDLY ;	c. Use this opportunity to explain this to the cadets.d. Encourage the cadets to use the self-evaluation forms at the end of the leadership chapter of the handbook.		
		e. Stress the equal importance of each part of Firm , Fair and Friendly .		

COURSE TITLE: LEVEL TWO

CTS NUMBER: A-CR-CCP-265/PC-001

		CTS NUMBER: A-CR-CCF-263/PC-001
LEADERSHIP: 408.04 (cont)		
e.	approach to senior cadets - respectful even if you don't agree; and	
f.	identify duties of the duty NCOs and where duty schedule is posted.	

CTS: A-CR-CCP-265/PC-001 410 EFFECTIVE SPEAKING PERFORMANCE – Deliver speeches.

CTP TRAINING

EO	PERFORMANCE STATEMENTS	NUMBER OF PERIODS
01	Identify the guidelines for delivering an impromptu speech.	1
02	Deliver a one-minute impromptu speech.	2
03	Identify the characteristics that affect the human voice.	1
04	Prepare a three-minute speech.	1
05	Deliver a three-minute prepared speech.	4
	TOTAL	9

CHAPT	ER 4: LESSON SPECIFICATIONS			
COURS	E TITLE: LEVEL TWO		CTS NUMBER: A-C	R-CCP-265/PC-001
EO AND TEACHING POINTS			TRAINING	DETAILS
EFFECTIVE SPEAKING: 410.01		5.	TIME – One 35-minute period.	
1. PERFORMANCE – Identify the guidelines for delivering an impromptu speech.		6.	METHOD/APPROACH – Lecture.	
2.	CONDITIONS:			
a.	Given – a topic; and			
b.	Denied – assistance and references.	7.	SUBSTANTIATION – A knowledge	e of impromptu speaking guidelines ensures
3. STANDARD – The cadet will correctly identify the following guidelines for delivering an impromptu speech:		the effective communication of ideas, and develops the ability to respond to questioning clearly and coherently.		
a.	grasping first thought;	8.	REFERENCES – Level Two Hand	book.
b.	logically compiling the introduction, main ideas and body;			
C.	delivering an effective conclusion;	9.	TRAINING AIDS – NA.	10. LEARNING AIDS – A one-minute
d.	using reasoning and imagination; and			impromptu speech.
e.	speaking clearly and displaying proper dress and deportment.			
4.	TEACHING POINTS:	11.	TEST DETAILS:	
a.	the four guidelines for giving an impromptu speech:	a.	a. Each cadet will be required to respond to questions on the subject matter.	ond to questions on the subject matter.
	(1) grasp first thought;	b. A practical test will be conducted during the next class.	uring the next class.	
	(2) compile introduction, main ideas and body;	12.	REMARKS – Remind cadets that	at during the next class they will each have to
	(3) choose a conclusion; and	deliver a	a one-minute impromptu speech on a	
	(4) use reasoning and imagination.			

SE TITLE: LEVEL TWO	CTS NUMBER: A-CR-CCP-265/PC-001
EFFECTIVE SPEAKING: 410.01 (cont)	
The key is not to think too hard.	
Deportment. The following apply:	
(1) well pressed uniform;	
(2) polished boots; and	
(3) neat hair.	
Voice techniques – mannerisms.	

CHAPTER 4: LESSON SPECIFICATIONS COURSE TITLE: LEVEL TWO CTS NUMBER: A-CR-CCP-265/PC-001 EO AND TEACHING POINTS TRAINING DETAILS 5. TIME - Two 35-minute periods. EFFECTIVE SPEAKING: 410.02 6. METHOD/APPROACH - Cadet speeches. 1. **PERFORMANCE** – Deliver a one-minute impromptu speech. 2. CONDITIONS: a. Given - a topic; and Denied – assistance and references. b. SUBSTANTIATION - Delivering impromptu speeches helps develop logical **STANDARD** – The cadet will deliver a one-minute impromptu 7. 3. thinking and effective communication techniques. speech by: ensuring effective communication of ideas; a. 8. **REFERENCES** – Level Two Handbook. grasping the first thought; b. logically compiling introduction, ideas and body; c. TRAINING AIDS - NA. 9. 10. LEARNING AIDS - NA. using reasoning and imagination; and d. delivering an effective conclusion. e. **TEACHING POINTS** – Contained within remarks. 4. 11. TEST DETAILS - Each cadet will be required to deliver a one-minute impromptu speech on a topic supplied by the instructor. The topics cover material from POs 408, 410.01 and 410.02. 12. **REMARKS** - The instructor must provide feedback to the cadets on their speech delivery.

СНАРТ	ER 4: LESSON SPECIFICATIONS			
COURS	E TITLE: LEVEL TWO	CTS NUMBER: A-CR-CCP-265/PC-001		
EO AND TEACHING POINTS		TRAINING DETAILS		
	EFFECTIVE SPEAKING: 410.03	5. TIME – One 35-minute period.		
1. PERFORMANCE – Identify the characteristics that affect the human voice.		6. METHOD/APPROACH – Lecture.		
2.	CONDITIONS:			
a.	Given –NA; and			
b.	Denied – assistance.	7. SUBSTANTIATION – A knowledge of what an instructor has to say will help		
3. charact	STANDARD – The cadet will correctly identify the eristics that affect the human voice.	cadets prepare speeches and develop effective communication techniques.		
4.	TEACHING POINTS:	8. REFERENCES – Level Two Handbook.		
a.	Characteristics of the human voice include the following:			
	(1) Tone. The overall impression of an uttered sound.	9. TRAINING AIDS – NA. 10. LEARNING AIDS – A speech.		
	(2) Range. Vary the range of your words to avoid becoming monotone.			
	(3) Pitch. Keep your voice low to project it better.			
	(4) Volume. Vary it to create interest.	11. TEST DETAILS:		
	(5) Inflection. Stress main words or topics more so than	a. Each cadet will be required to respond to questions on the subject matter.		
	other parts of the speech.	b. Each cadet will be required to deliver a three-minute prepared speech during 410.05.		
b.	One of the best methods to analyze the voice is to use a tape recorder. This way you can quickly correct your errors.	12. REMARKS:		
		a. Have the cadets submit their topics during the next class.		
		b. Cadets should practise using their voices, so they learn how their range, tone, pitch, etc, can vary.		

A-CR-CCP-267/PH-001

COURSE TITLE: LEVEL TWO CTS NUMBER: A-CR-CCP-265/PC-001 EO AND TEACHING POINTS TRAINING DETAILS 5. TIME - One 35-minute period. EFFECTIVE SPEAKING: 410.04 6. 1. **PERFORMANCE** – Prepare a three-minute speech. **METHOD/APPROACH** – Lecture. 2. CONDITIONS: a. Given - NA; and Denied – assistance. b. SUBSTANTIATION - Knowing the guidelines for preparing a speech will help **STANDARD** – The cadet will prepare a three-minute speech 7. 3. cadets effectively plan and present their topics. by correctly following the guidelines for preparing a speech. 4. **TEACHING POINTS:** 8. **REFERENCES** – Level Two Handbook. a. Select and limit the subject. It should relate to your own experiences or knowledge. b. Determine the purpose of the speech: 9. **TRAINING AIDS** – A chart 10. LEARNING AIDS - A speech. outlining the logical progression of (1) to entertain; planning steps. to inform; and (2) (3) to persuade. 11. TEST DETAILS: Analyse the members of the audience and the occasion. C. a. Each cadet will be required to respond to questions on the subject matter. Know something about their social and educational levels. Each cadet will be required to present a three-minute prepared speech during b. d. Gather the data: 410.06 to 410.09. (1) list main points; and 12. **REMARKS** – Each cadet should have a topic. under these, list minor supporting ideas. (2)

COURSE TITLE: LEVEL TWO

CTS NUMBER: A-CR-CCP-265/PC-001

COUR	SE TITLE: LEVEL TWO	CTS NUMBER: A-CR-CCP-265/PC-001
	EFFECTIVE SPEAKING: 410.04 (cont)	
e.	Outline the material. This ensures unity and coherence. It is also a working guide.	
f.	Organize and develop the speech into the introduction, body and conclusion.	
g.	Plan the visual aids. These gain and hold interest as well as help clarify what you are saying.	
h.	Practise aloud. Rehearse in front of family or friends.	

CHAPT	ER 4: LESSON SPECIFICATIONS			
COURS	E TITLE: LEVEL TWO		CTS NUMBER: A-C	R-CCP-265/PC-001
	EO AND TEACHING POINTS		TRAINING	BDETAILS
EFFECTIVE SPEAKING: 410.05		5.	TIME – Four 35-minute periods	
1.	PERFORMANCE – Deliver a three-minute prepared speech.	6. METHOD/APPROACH – Cadet speeches.		peeches.
2.	CONDITIONS:			
a.	Given:	7.	SUBSTANTIATION - NA.	
	(1) training aids as required; and			
	(2) references.	8.	REFERENCES – Level Two Handl	book.
b.	Denied – assistance.			
	3. STANDARD – The cadet will deliver a three-minute prepared speech ensuring effective communication of ideas by speaking clearly and displaying proper dress and deportment.			
4.	TEACHING POINTS – NA.	9.	TRAINING AIDS – NA.	10. LEARNING AIDS – NA.
		11. speech		ch be given a short assessment after their
		12.	REMARKS – NA.	

CTS: A-CR-CCP-265/PC-001 414 PRINCIPLES OF FLIGHT PERFORMANCE – Discuss the principles that affect flight.

CTP TRAINING

EO	PERFORMANCE STATEMENTS	NUMBER OF PERIODS
01	Identify the four forces that act on an aircraft in flight.	1
02	Explain the production of lift.	1
03	Explain types of drag.	1
04	Explain aircraft axis movement.	1
05	Explain aircraft control surfaces.	1
	Testing	1
	TOTAL	6

СН	CHAPTER 4: LESSON SPECIFICATIONS				
COURSE TITLE: LEVEL TWO			CTS NUMBER: A-CR-CCP-265/PC-001		
EO AND TEACHING POINTS		EO AND TEACHING POINTS	TRAINING DETAILS		
PRINCIPLES OF FLIGHT: 414.01		PRINCIPLES OF FLIGHT: 414.01	5. TIME – One 35-minute period.		
1. PERFORMANCE – Identify the four forces that act on an aircraft in flight.			6. METHOD/APPROACH – Lecture.		
2.		CONDITIONS:			
	a.	Given:			
		(1) model; and	 SUBSTANTIATION – It is necessary to have a basic understanding of the four 		
		(2) diagrams.	forces before focusing on any one of the forces.		
	b.	Denied – NA.	8. REFERENCES:		
3. tha	3. STANDARD – The cadet will correctly identify the four forces that act on an aircraft in flight, including:		a. Level Two Handbook; and		
	a.	lift;	b. From the Ground Up.		
	b.	weight;	9. TRAINING AIDS – Model. 10. LEARNING AIDS – Model.		
	c.	thrust; and			
	d.	drag.			
4.		TEACHING POINTS:	11. TEST DETAILS – The cadets will not be formally checked on this EO. Questions should be asked throughout the class.		
	a.	Lift. Force that holds aircraft in air.			
	b.	Weight:			
		(1) effect of gravity; and	12. REMARKS – Lift and drag will be explained in further detail in subsequent EOs.		
		(2) works through centre of gravity.			
	c.	Thrust. Forward motion.			
	d.	Drag. Caused by friction.			

СН	CHAPTER 4: LESSON SPECIFICATIONS				
COURSE TITLE: LEVEL TWO			CTS NUMBER: A-CR-CCP-265/PC-001		
EO AND TEACHING POINTS			TRAINING	G DETAILS	
		PRINCIPLES OF FLIGHT: 414.02	5.	TIME – One 35-minute period.	
1.		PERFORMANCE – Explain the production of lift.	6.	METHOD/APPROACH – Lecture.	
2.		CONDITIONS:			
	a.	Given:			
		(1) diagrams; and			
		(2) model.	7.	SUBSTANTIATION – Fear of anding of how an aircraft is held alof	flying is often a result of lacking an
	b.	Denied – NA.	understa		it. Often this leaf can be overcome.
	duce nclud	STANDARD – The cadet will correctly explain how lift is d, indicating on a model or an acceptable diagram. Explanation e:	8. a.	REFERENCES: Level Two Handbook; and	
	a.	air over top of wing faster speed than underneath;	b.	From the Ground Up.	
	b.	difference in pressures creates lift.	9.	TRAINING AIDS:	10. LEARNING AIDS – Model.
4.		TEACHING POINTS – Bernoulli Principle and lift:	a.	Model; and	
	a.	Air is a fluid.	b.	diagram.	
	b.	When the speed of a fluid is increased, the pressure is decreased (energy in a system remains the same).	11. to respo	TEST DETAILS – The cadets will ond to oral questions.	be checked individually and will be required
	c.	Air over the top of the wing has increased speed and decreased pressure.			
	d.	Air under the wing has relatively lower speed and relatively higher pressure.	a.	REMARKS: Complex physics should not be int	
			b. The concept of the production of lift can be instructed at a basic level, v still allowing the cadets to have an understanding of how lift is produced.		

	CHAPTER 4: LESSON SPECIFICATIONS				
CC	URS	E TITLE: LEVEL TWO	CTS NUMBER: A-CR-CCP-265/PC-001		
		EO AND TEACHING POINTS	TRAINING DETAILS		
		PRINCIPLES OF FLIGHT: 414.03	5. TIME – One 35-minute period.		
1.		PERFORMANCE – Explain types of drag.	6. METHOD/APPROACH – Lecture.		
2.		CONDITIONS:			
	a.	Given:			
		(1) reference; and			
		(2) instruction.	7. SUBSTANTIATION – Drag has a major effect on an aircraft. A major consideration in aircraft design is the elimination of drag.		
	b.	Denied – NA.	consideration in anotal design is the eminiation of drag.		
3. the	3. STANDARD – The cadet will correctly explain from memory the types of drag, including:		8. REFERENCES – Level Two Handbook.		
	a.	parasite drag; and			
	b.	induced drag.	9. TRAINING AIDS – Model. 10. LEARNING AIDS – Model.		
4.		TEACHING POINTS:			
	a.	Parasite drag:			
		(1) form drag; and	11. TEST DETAILS – The cadets will be checked individually and will be required to respond to both written and oral questions.		
		(2) skin friction.			
	b.	Inducted drag.			
			12. REMARKS – It is most important for the cadets to understand that parasite drag is caused by those parts of the aircraft that do not produce lift, while induced drag is a result of those parts of the aircraft that do produce lift.		

СН	CHAPTER 4: LESSON SPECIFICATIONS					
СО	URS	E TITLE: LEVEL TWO	CTS NUMBER: A-CR-CCP-265/PC-001			
		EO AND TEACHING POINTS	TRAINING DETAILS			
		PRINCIPLES OF FLIGHT: 414.04	5. TIME – One 35-minute period.			
1.		PERFORMANCE – Explain aircraft axis movement.	6. METHOD/APPROACH – Lecture.			
2.		CONDITIONS:				
	a.	Given:				
		(1) diagrams; and				
		(2) charts.	7. SUBSTANTIATION – An understanding of an aircraft's movements about its axes will broaden the cadets' knowledge of principles of flight			
	b.	Denied – NA.	axes will broaden the cadets' knowledge of principles of flight.			
3. the	3. STANDARD – The cadets will correctly explain from memory the movements of an aircraft about its axes, including:		8. REFERENCES – Level Two Handbook.			
	a.	longitudinal;				
	b.	lateral;	9. TRAINING AIDS – OHP. 10. LEARNING AIDS – NA.			
	c.	vertical; and				
	d.	air.				
4.		TEACHING POINTS:	11. TEST DETAILS – The cadets will be checked individually and will be required to respond to both oral and written questions.			
		a. Aircraft axes:				
		(1) longitudinal;				
		(2) lateral; and	12. REMARKS – NA.			
		(3) vertical.				
	b.	Aircraft movements:				
		(1) rolling;				

A-CR-CCP-267/PH-001

TITLE: LEVEL TWO	CTS NUMBER: A-CR-CCP-265/PC-001
PRINCIPLES OF FLIGHT: 414.04 (cont)	
2) pitching; and	
3) yawing.	

CHAPTER 4	LESSON SPECIFICATIONS

COURSE TITLE: LEVEL TWO				CTS NUMBER: A-CR-CCP-265/PC-001			
		EO AND TEACHING POINTS			TRAINING	DETA	ILS
		PRINCIPLES OF FLIGHT: 414.05	5.	5. TIME – One 35-minute period.			
1.	1. PERFORMANCE – Explain aircraft control surfaces.				METHOD/APPROACH:		
2.		CONDITIONS:	á	a.	Lecture; and		
	a.	Given – model; and	k	э.	Demonstration.		
	b.	Denied – NA.					
	reasc ludin	nable diagram, how the control surfaces of the aircraft operate,	7. they	car	SUBSTANTIATION – With the c now understand how each control		understanding of lift and movement moves the aircraft.
	a.	rudder;	8.		REFERENCES:		
	b.	aileron; and	a	a.	Level Two Handbook; and		
	c. elevator.			b. From the Ground Up.			
4.		TEACHING POINTS:			TRAINING AIDS:	10.	LEARNING AIDS - Model.
	a.	Rudder –	a	a.	Model; and		
		(1) controls yaw; and	k	э.	OHP.		
		(2) is controlled by rudder pedals.	11. to expla	. TEST DETAILS – The cadets will be checked individually and will be required explain the function of each control surface.			
	b.	Aileron –					
		(1) produces roll; and					
		(2) is controlled from control column.	12.				
	c.	Elevator –	general terms) each control moves, what mover is produced.		ovemen	it it produces and how the movement	
		(1) produces pitch; and					
	(2) is controlled from control column.						

CTS: A-CR-CCP-265/PC-001 416 PROPULSION PERFORMANCE – Discuss the propulsion system of an aircraft.

CTP TRAINING

EO	PERFORMANCE STATEMENTS	NUMBER OF PERIODS
01	Identify types of engines.	1
02	Identify the components of an internal combustion engine.	1
03	Explain the four stroke cycle.	1
04	Explain the functions of oil.	1
	Testing	1
	TOTAL	5

СНАРТ	ER 4: LESSON SPECIFICATIONS			
COURS	E TITLE: LEVEL TWO	CTS NUMBER: A-CR-CCP-265/PC-001		
	EO AND TEACHING POINTS	TRAINING DETAILS		
	PROPULSION: 416.01	5. TIME – One 35-minute period.		
1.	PERFORMANCE – Identify types of engines.	6. METHOD/APPROACH – Lecture.		
2.	CONDITIONS:			
a.	Given:			
	(1) model; and			
	(2) diagrams/charts.	7. SUBSTANTIATION – Thrust, one of the four forces that act on an aircraft, is usually produced by an engine. The four forces will be learned in PO 414.		
b.	Denied – NA.			
_	STANDARD – The cadet will correctly identify, from a the following engines: jet engine; and	8. REFERENCES: a. Level Two Handbook; and		
a.		b. From the Ground Up.		
b. 4.	internal combustion. TEACHING POINTS:	9. TRAINING AIDS: 10. LEARNING AIDS – Model.		
a.	Engine types –	a. Model; and b. Diagrams.		
	(1) internal combustion:	11. TEST DETAILS – The cadets will be checked independently and will be		
	(a) cylinders/pistons, and	required to respond to questions during class.		
	(b) reciprocating or back-and-forth movement;			
	 (2) jet; and (3) turbo prop, which couples jet with a shaft and is often used to drive a propeller (turbo prop). 	 12. REMARKS: a. During this class the cadets should only be made aware that there are two basic types of aircraft engines (internal combustion and jet) and that turbines are affixed to jet engines for various reasons. When a turbine is part of a jet engine for the purpose of driving a propeller, it is referred to as a turbo prop engine. b. The parts of an engine should not be part of this EO. 		

PROPULSION: 416.01 (cont)

CTS NUMBER: A-CR-CCP-265/PC-001

e. Examples –

- (1) internal combustion most small single engine aircraft;
- (2) jet F-18, F-15, F-14, etc; and
- (3) turbo prop Aurora, Dash 8, Hercules.

011	CHAPTER 4: LESSON SPECIFICATIONS						
СО	URS	E TITLE: LEVEL TWO	CTS NUMBER: A-CR-CCP-265/PC-001				
	EO AND TEACHING POINTS			TRAINING DETAILS			
	PROPULSION: 416.02			TIME – One 35-minute period.			
1. com	1. PERFORMANCE – Identify the components of an internal combustion engine.			METHOD/APPROACH – Lecture.			
2.		CONDITIONS:					
	a.	Given:					
		(1) models; and	7.		understand the four stroke cycle (next EO), it		
		(2) diagrams.			imponents of the internal combustion engine.		
	b.	Denied – NA.	8.	REFERENCES:			
3. moo			a. Level Two Handbook; and				
	a.	intake valve;	b.	From the Ground Up.			
	b.	exhaust valve;	9.	TRAINING AIDS:	10. LEARNING AIDS – Models.		
	c.	spark plug;	a.	Models; and			
	d.	piston;	b.	Diagrams.			
	e.	cylinder;	11. require	TEST DETAILS – The cadets will be check uired to respond to questions in the class and in the h			
	f.	connecting rod; and					
	g.	crank shaft.					
4.		TEACHING POINTS:	12. the inte		cadets should learn the names of the parts of interaction of each part in terms of the four		
		a. Parts of an internal combustion engine (see Standard previously mentioned).	stroke				

COURSE TITLE: LEVEL TWO

CTS NUMBER: A-CR-CCP-265/PC-001

PROPULSION: 416.02 (cont)

- b. Cylinder configurations:
 - (1) horizontally opposed;
 - (2) radial; and
 - (3) in-line.

CHAPT	CHAPTER 4: LESSON SPECIFICATIONS					
COURS	E TITLE: LEVEL TWO	CTS NUMBER: A-CR-CCP-265/PC-001				
	EO AND TEACHING POINTS	TRAINING DETAILS				
	PROPULSION: 416.03	5. TIME – One 35-minute period.				
1.	PERFORMANCE – Explain the four stroke cycle.	6. METHOD/APPROACH – Lecture.				
2.	CONDITIONS:					
a.	Given:					
	(1) model; and					
	(2) diagram.	7. SUBSTANTIATION – The four stroke cycle is the basic principle behind the power production of the reciprocating engine.				
b.	Denied – NA.					
3.	 STANDARD – The cadet will correctly explain the four strokes or stroke engine, including: which components move during the four stroke cycle; and the action that occurs during the four stroke cycle process. TEACHING POINTS: Intake stroke: (1) intake valve open; (2) exhaust valve closed; and (3) piston moves down. Compression stroke: (1) intake valve closed; (2) exhaust valve closed; and 	8. REFERENCES: a. Level Two Handbook; and b. From the Ground Up. 9. TRAINING AIDS: a. Model; and b. Diagram. 11. TEST DETAILS – The cadets will be checked individually and will be required to respond to questions. 12. REMARKS – NA.				

CTS NUMBER: A-CR-CCP-265/PC-001

			PROPULSION: 416.03 (cont)
		(3)	piston moves up.
() .	Com	bustion (power) stroke:
		(1)	intake valve closed;
		(2)	exhaust valve closed;
		(3)	piston moves down; and
		(4)	spark plug fires.
C	1.	Exha	aust stroke:
		(1)	intake valve closed;
		(2)	exhaust valve open; and
		(3)	piston moves up.

СНА	CHAPTER 4: LESSON SPECIFICATIONS					
COU	RS	E TITLE: LEVEL TWO	CTS NUMBER: A-CR-CCP-265/PC-001			
		EO AND TEACHING POINTS	TRAINING DETAILS			
		PROPULSION: 416.04	5. TIME – One 35-minute period.			
1.		PERFORMANCE – Explain the functions of oil.	6. METHOD/APPROACH – Lecture.			
2.		CONDITIONS:				
a	1 .	Given:				
		(1) references; and				
		(2) assistance.	7. SUBSTANTIATION – The importance of oil in an engine is described in this class. This knowledge is useful not only when dealing with aircraft, but also with			
b).	Denied – NA.	automobiles, lawnmowers, etc.			
3. the fi	incl	STANDARD – The cadet will correctly explain from memory ions of oil in an engine.	8. REFERENCES:			
4.		TEACHING POINTS – Functions of oil: cooling;	a. Level Two Handbook; and			
	۱.		b. From the Ground Up.			
b		sealing;	9. TRAINING AIDS – OHP. 10. LEARNING AIDS – NA.			
c		lubrication; and				
		flushing.				
d. flushing.			11. TEST DETAILS – Cadets will be checked individually and will be required to respond to questions.			
			12. REMARKS – Such topics as viscosity, carbon content, and oil additives are too complex to introduce at this time and should be avoided.			

CTS: A-CR-CCP-265/PC-001 418 RADIO COMMUNICATIONS PERFORMANCE – Use radio voice procedure.

CTP TRAINING

EO	PERFORMANCE STATEMENTS	NUMBER OF PERIODS	
01	Use radio voice procedure to recite the phonetic alphabet and numbers.	1	
-	TOTAL		

СНА	ΑΡΤΙ	ER 4: LESSON SPECIFICATIONS		
COURSE TITLE: LEVEL TWO			CTS NUMBER: A-CR-CCP-265/PC-001	
		EO AND TEACHING POINTS	TRAINING DETAILS	
		RADIO COMMUNICATIONS: 418.01	5. TIME – Two 35-minute periods.	
1. phoi	netic	PERFORMANCE – Use radio voice procedure to recite the alphabet and numbers.	6. METHOD/APPROACH – Lecture.	
2.		CONDITIONS:		
	a.	Given – NA; and		
	b.	Denied – assistance and references.	 SUBSTANTIATION – Knowledge of proper voice procedures allows a cadet to 	
3. usin	g ra	STANDARD – The cadet will correctly recite from memory, dio voice procedure, the following:	correctly use radio equipment either on flying scholarship training or aircrew survival training.	
	a.	the phonetic alphabet; and	8. REFERENCES – Level Two Handbook.	
	b.	numbers as they are spoken over the air.		
4.		TEACHING POINTS:	9. TRAINING AIDS – A chart 10. LEARNING AIDS – A handout.	
	a.	The phonetic alphabet:	depicting the different pronunciations.	
		A – Alpha		
		B – Bravo	11. TEST DETAILS – Each cadet will be required to recite the phonetic alphabet	
		C – Charlie	and the numbers.	
		D – Delta		
		E – Echo	12. REMARKS – This class is relatively straight-forward and should therefore be	
		F – Foxtrot	made fun. Divide the class into teams and have them read aircraft identification numbers using correct radio voice procedures.	
		G – Golf		
		H – Hotel		
		I – India		

TITLE: LEVEL TWO	CTS NUMBER: A-CR-CCP-265/PC-001
RADIO COMMUNICATIONS: 418.01 (cont)	
– Juliet	
– Kilo	
– Lima	
– Mike	
– November	
– Oscar	
– Papa	
– Quebec	
– Romeo	
– Sierra	
– Tango	
– Uniform	
- Victor	
/ – Whiskey	
– X-Ray	
– Yankee	
– Zulu	
Numbers –	
– Wun	
– Too	

CHAPTER 4: LESSON SPECIFICATIONS	
COURSE TITLE: LEVEL TWO	CTS NUMBER: A-CR-CCP-265/PC-001
RADIO COMMUNICATIONS: 418.01 (cont)	
3 – Three	
4 – Fower	
5 – Fife	
6 – Six	
7 – Seven	
8 – Ate	
9 – Niner	
0 – Zero	

CTS: A-CR-CCP-265/PC-001 419 AIRCREW SURVIVAL PERFORMANCE – Participate in an aircrew survival exercise.

A. CTP TRAINING

EO	PERFORMANCE STATEMENTS	NUMBER OF PERIODS
01	Describe different types of survival shelters.	1
02	Describe proper hiking and trekking techniques.	1
03	Describe the steps involved in building a common rabbit snare.	1
	TOTAL	3

B. MANDATORY SUPPORT TRAINING

1. The cadet must participate in a minimum of one weekend survival bush exercise. At this time the cadet will be provided with the opportunity to practically apply knowledge required in 419.01, 02 and 03.

		EO AND TEACHING POINTS	I	TRAINING DETAILS	
			-		
		AIRCREW SURVIVAL: 419.01	5. trainin	TIME – One 35-minute period. Time allotted during mandatory support ing exercises to build survival shelters.	
1. PERFORMANCE – Describe different types of survival shelters.		6. METHOD/APPROACH – Lecture.			
2.		CONDITIONS:			
а	a.	Given – a situation where a knowledge of the subject matter would apply; and			
b).	Denied – NA.			
3. STANDARD – The cadet will correctly describe the construction of a lean-to, including:			SUBSTANTIATION – A knowledge of the different types of survival shelters is prtant to cadets. They will be able to look after themselves and others should a ation ever require survival techniques.		
а	a.	the pole framework;	8.	REFERENCES:	
b).	small opening; and	a.	a. Level Two Handbook; and	
С).	identification of different natural shelters, including:	b.	b. B-GA-217-000/PT-001, Down But Not Out, Chapter 5.	
		(1) caves, and	9.	TRAINING AIDS: 10. LEARNING AIDS – A weekend exercise to build such shelters.	
		(2) tree shelters.	a.	a. Diagrams; and	
4.		TEACHING POINTS:	b.	b. prepared models of shelters.	
а	a.	The lean-to –	11.	TEST DETAILS:	
		(1) a pole framework covered with evergreen boughs, heavy	a.	a. Each cadet will be required to answer questions on the subject matter.	
		grasses, split wood or stabs of bark;	b.	b. Each cadet will be required to help construct a lean-to on a survival weekend.	
		(2) low mouth; and	12.	REMARKS – The practical test of this PO will be conducted during mandatory	
		(3) opening no greater than the width of a sleeping bag.	suppo	port training.	
b).	Natural shelters –			
		(1) caves;			

COURSE TITLE: LEVEL TWO

CTS NUMBER: A-CR-CCP-265/PC-001

AIRCREW SURVIVAL: 419.01 (cont)

(3) a fallen tree in a secure position; and

(2) base of large, overhanging rocks;

(4) base of a large tree with thick, low branches.

CHAPTER 4: LESSON SPECIFICATIONS			
COURSE TITLE: LEVEL TWO	CTS NUMBER: A-CR-CCP-265/PC-001		
EO AND TEACHING POINTS	TRAINING DETAILS		
AIRCREW SURVIVAL: 419.02	5. TIME – One 35-minute period. Time allotted during mandatory support to participate in a hike.		
1. PERFORMANCE – Describe proper hiking and trekking techniques.	6. METHOD/APPROACH:		
2. CONDITIONS:	a. Lecture; and		
a. Given – NA.	b. Demonstration.		
b. Denied – NA.			
3. STANDARD – The cadet will correctly describe proper hiking and trekking techniques by:	 SUBSTANTIATION – It is important to know the proper hiking and trekking techniques to avoid injury. 		
a. identifying the importance of proper footwear;			
b. describing uphill walking techniques; and	8. REFERENCES – Level Two Handbook.		
c. describing downhill walking techniques.			
4. TEACHING POINTS:	9. TRAINING AIDS – NA. 10. LEARNING AIDS – NA.		
a. Types of hiking boots:			
(1) light weight; and			
(2) heavy weight.	11. TEST DETAILS – Cadets will be required to answer questions on the subject matter.		
b. The need for ankle support.			
 C. Uphill Walking Techniques. Make sure the whole foot comes in contact with the ground. 			
d. Downhill Walking Techniques. Do not lock the knee.	12. REMARKS:		
	a. Encourage cadets to share their hiking experiences.		
	b. Cadets will be required to participate on a hike organized by the squadron.		
	c. Be sure cadets know the importance of wearing proper footwear.		
	 Emphasize the importance of this knowledge for cadets participating in Duke of Edinburgh expeditions. 		

СНА	PTE	FER 4: LESSON SPECIFICATIONS			
COU	IRS	SE TITLE: LEVEL TWO	CTS NUMBER: A-CR-CCP-265/PC-001		
		EO AND TEACHING POINTS	TRAINING DETAILS		
		AIRCREW SURVIVAL: 419.03	5. TIME – One 35-minute period. Time allotted during mandatory support training survival exercise.		
1. comi	mon	PERFORMANCE – Describe the steps involved in building a in rabbit snare.	a 6. METHOD/APPROACH – Demonstration.		
2.		CONDITIONS:			
é	a.	Given – snare wire or string; and			
ł	э.	Denied – assistance.			
3. comi	mon	STANDARD – The cadet will correctly describe how to build a in rabbit snare, including:	7. SUBSTANTIATION – Despite all the careful preparation for an outing, the possibility of getting lost does exist. Therefore it is important to know how to procure		
á	a.	watching for and identifying rabbit runways (trails);	food to ensure survival.		
ł	э.	making a loop 4-1/2 in. diameter (a little larger than a fist); and			
	с.	placing it 3-in. above the ground along the rabbit runway.	a. Level Two Handbook; and		
4.		TEACHING POINTS:	b. B-GA-217-000/PT-001, Down But Not Out.		
á	a.	How to identify a rabbit runway (trail):	9. TRAINING AIDS – NA.10. LEARNING AIDS – NA.		
		(1) usually beaten down grass and twigs;			
		(2) droppings; and			
		(3) holes.	11. TEST DETAILS – Each cadet should assist in building a snare, trap or net or a weekend.		
ł	э.	Size of snare and placement.			
(с.	Other methods of acquiring food:			
		(1) hunting; and	12. REMARKS – NA.		
		(2) fishing.			